CAMDEN COUNTY MUNICIPAL JOINT INSURANCE FUND MEETING AGENDA MAY 26, 2015 – 5:15 PM

GLOUCESTER CITY COMMUNITY CENTER 232 NICHOLSON ROAD GLOUCESTER CITY, NJ 08030 <u>AGENDA AND REPORTS</u>

OPEN PUBLIC MEETINGS ACT - In accordance with the Open Public Meetings Act, notice of this meeting was provided by:

- **I.** sending sufficient notice to the Courier Post
- **II.** advance written notice of this meeting was filed with the Clerk/Administrator of each member municipalities and,
- III. posting this notice on the Public Bulletin Board of all member municipalities

Please note: Commissioners are increasingly requesting email copies of agendas, notices, and mailings. If you wish to have such items sent electronically, please notify your account manager, Karen A. Read, by email at <u>kread@permainc.com</u>. Instruct us on whether you want only emails or emails and hardcopies. Thank you.

CAMDEN COUNTY MUNICIPAL JOINT INSURANCE FUND AGENDA MEETING: MAY 26, 2015

 MEETING CALLED TO ORDER - OPEN PUBLIC MEETING NOTICE READ FLAG SALUTE – MOMENT OF SILENCE ROLL CALL OF 2015 EXECUTIVE COMMITTEE WELCOME: GLOUCESTER CITY APPROVAL OF MINUTES: April 27, 2015, 2015 Open Minutes
REPORTS
EXECUTIVE DIRECTOR/ADMINISTRATOR – PERMA Risk Management Services Executive Director's ReportPage 1
 TREASURER – Elizabeth Pigliacelli May Vouchers - Resolution No. 15-16Page 16 Monthly ReportsPage 18
ATTORNEY – Joseph Nardi, Esquire
SAFETY DIRECTOR – J.A. Montgomery Risk Control Monthly ReportPage 24
UNDERWRITING MANAGER – Conner Strong & Buckelew Monthly Certificate Holding ReportPage 38
MANAGED CARE – Consolidated Services Group Monthly Report
CLAIMS SERVICE – AmeriHealth Casualty
□ OLD BUSINESS

NEW BUSINESS
 PUBLIC COMMENT
 MEETING ADJOURNED
 NEXT MEETING: June 22, 2015 – Borough of Haddonfield

Camden County Municipal Joint Insurance Fund

9 Campus Drive, Suite 16 Parsippany, NJ 07054

Date:	May 26, 2015
Memo to:	Executive Committee Camden County Municipal Joint Insurance Fund
From:	PERMA Risk Management Services
Subject:	Executive Director's Report

- Property Appraisal RFQ The Camden County and the Central Jersey Joint Insurance Funds have authorized the release of an RFQ for property appraisals at their respective March meetings. The due date for RFQ submission is May 19th. A report will be sent out under separate cover with the intention of awarding the contract at this months meeting.
- □ Amend the Funds Fiscal Management Plan With the appointment of a new treasurer, we need to amend the plan adding Elizabeth Pigliacelli as a signer. (Resolution 15-17 Page 12)

D Motion to Amend the Fiscal Management Plan

□ Cherry Hill Township – The Township has requested an assessment quote to change from a Workers Comp Retention Program to a \$50,000 Deductible Program. This would bring their claims under our current TPA & Managed Care Provider at first dollar. The added cost for this would be \$23,530.01 (Pro-Rated for a 7/1 start). The cost will be paid for by the Township.

□ Motion to Approve Cherry Hill Township's request to change to a \$50,000 Deductible Program

- □ PERMA Staff Announcement: (Page 13) After 30 years of service to the MEL and its affiliated JIFs, Mary Lou Doner, Vice President of Claims, is retiring on July 1, 2015. PERMA is pleased to announce that Robyn Walcoff, Esq. will join the operation as the Vice President of Claims.
- 2014/2015 Public Officials/Elected Officials Training Seminars: As a reminder, to supplement live presentations of this year's Elected Officials seminar, the MEL posted an online version on www.njmel.org; instructions to take the online course is enclosed. The deadline to complete the training is June 1, 2015. On line instructions are on page 14.

□ 2016 Renewal Online Underwriting Database: Last year the MEL contracted with Exigis to develop an underwriting database for members and/or their risk managers to add/amend schedules <u>online</u> thereby eliminating the annual paper Renewal Application process.

Members will receive an email when the database is set up to begin the 2016 underwriting renewal – which is expected to begin on or near June 1, 2015

- □ 2015 PRIMA Conference The JIF has authorized the attendance of Board Members at the annual risk management conference for the purpose of attending seminars. The next PRIMA convention will take place in Houston from June 7–10. Please advise the Fund office if you are interested in attending.
- □ 2015 Financial Disclosure Forms: Last year, the Division of Local Government Services introduced a new online program for financial disclosure filings. Perma provided all Fund Commissioners with the PIN they need to complete their Financial Disclosure filing for the Central JIF. Email included link to the instructions and the webpage to file your disclosure. The filing deadline was April 30th. There are several fund commissioners of this JIF that have not completed their filing by the deadline.
- □ Audit and Actuarial Valuation Year-End Reports: The financial audit for the period ending December 31, 2014 will be ready for review and approval at the June meeting and will be filed with the Departments of Insurance and Community Affairs by the June 30th deadline.
- □ League Magazine: Enclosed on Page 15 is the third of a series of MEL advertisements to appear in the League magazine. Each advertisement in the "Power of Collaboration" series will be different and will highlight activities of the MEL and JIFs as well as people who have rendered significant service.

Due Diligence Reports:

Financial Fast Track – as of 3/31/2015	Page 3
Income Portfolio – as of 3/31/15	Page 4
Loss Ratio Analysis – as of 4/30/15	Page 5
Loss Time Accident Frequency – as of 4/30/15	Page 6&7
POL/EPL Compliance Report	Page 8
Fund Commissioners	Page 9
2015 Fund Year Regulatory Affairs Checklist	Page 10
RMC Agreements	Page 11

	TINANCIAL 1	FAST TRACK REPOR	т	
	AS OF	March 31, 2015	•	
	THIS MONTH	YTD CHANGE	PRIOR YEAR END	FUND BALANCE
UNDERWRITING INCOME	1,009,267	3,029,929	180,178,414	183,208,343
CLAIM EXPENSES				-
Paid Claims	492,966	1,260,342	81,364,101	82,624,44
Case Reserves	81,090	189,530	4,278,498	4,468,02
Recoveries	586,773 (18,180)	(89,985)	5,721,961	5,631,97 (281,70
TOTAL CLAIMS	1.142.649	(18,180) 1,341,707	(263,520) 91,101,040	92,442,747
EXPENSES	1,142,049	1,541,707	91,101,040	92,442,74
Excess Premiums	322,381	969,143	47,741,095	48,710,23
Administrative	166,195	481,879	32,267,386	32,749,26
TOTAL EXPENSES	488,576	1,451,021	80,008,481	81,459,50
UNDERWRITING PROFIT (1-2-3)	(621,958)	237,201	9,068,893	9,306,09
INVESTMENT INCOME	5,067	15,262	10,049,625	10,064,88
DIVIDEND INCOME	0	0	3,217,661	3,217,66
STATUTORY PROFIT (4+5+6)	(616,891)	252,463	22,336,179	22,588,642
DIVIDEND	0	0	17,699,148	17,699,14
STATUTORY SURPLUS (7-8)	(616,891)	252,463	4,637,031	4,889,494
	SURPLUS (DI	EFICITS) BY FUND YEAR		
Closed	137	419	940,953	941,37
2011	46,007	(22,121)	84,220	62,09
2012	(121,641)	(77,345)	681,635	604,29
2013	48,233	264,577	1,928,721	2,193,29
2014	(410,202)	65,669	1,001,502	1,067,17
2015	(179,423)	21,263		21,26
OTAL SURPLUS (DEFICITS)	(616,891)	252,463	4,637,031	4,889,494
OTAL CASH				17,145,394
	CLAIM ANA	LYSIS BY FUND YEAR		
TOTAL CLOSED YEAR CLAIMS	0	0	70,161,934	70,161,93
FUND YEAR 2011				
FUND YEAR 2011 Paid Claims	26,084	105,064	4,786,962	4,892,02
	26,084 (47,821)	105,064 17,747	4,786,962 859,752	
Paid Claims				877,49 132,18
Paid Claims Case Reserves IBNR Recoveries	(47,821) (23,958) 0	17,747 (99,503) 0	859,752 231,689 (109,545)	877,49 132,18 (109,54
Paid Claims Case Reserves IBNR Recoveries TOTAL FY 2011 CLAIMS	(47,821) (23,958)	17,747 (99,503)	859,752 231,689	877,49 132,18 (109,54
Paid Claims Case Reserves IBNR Recoveries TOTAL FY 2011 CLAIMS FUND YEAR 2012	(47,821) (23,958) 0 (45,695)	17,747 (99,503) 0 23,308	859,752 231,689 (109,545) 5,768,858	877,49 132,18 (109,54 5,792,16
Paid Claims Case Reserves IBNR Recoveries TOTAL FY 2011 CLAIMS FUND YEAR 2012 Paid Claims	(47,821) (23,958) 0 (45,695) 190,745	17,747 (99,503) 0 23,308 543,076	859,752 231,689 (109,545) 5,768,858 3,225,999	877,49 132,18 (109,54 5,792,16 3,769,07
Paid Claims Case Reserves IBNR Recoveries TOTAL FY 2011 CLAIMS FUND YEAR 2012 Paid Claims Case Reserves	(47,821) (23,958) 0 (45,695) 190,745 80,678	17,747 (99,503) 0 23,308 543,076 (206,057)	859,752 231,689 (109,545) 5,768,858 3,225,999 1,451,319	877,49 132,18 (109,54 5,792,16 3,769,07 1,245,26
Paid Claims Case Reserves IBNR Recoveries TOTAL FY 2011 CLAIMS FUND YEAR 2012 Paid Claims Case Reserves IBNR	(47,821) (23,958) 0 (45,695) 190,745	17,747 (99,503) 0 23,308 543,076	859,752 231,689 (109,545) 5,768,858 3,225,999 1,451,319 627,130	877,49 132,18 (109,54 5,792,16 3,769,07 1,245,26 370,26
Paid Claims Case Reserves IBNR Recoveries TOTAL FY 2011 CLAIMS FUND YEAR 2012 Paid Claims Case Reserves IBNR Recoveries	(47,821) (23,958) 0 (45,695) 190,745 80,678 (149,086) 0	17,747 (99,503) 0 23,308 543,076 (206,057) (256,868) 0	859,752 231,689 (109,545) 5,768,858 3,225,999 1,451,319 627,130 (66,203)	877,49 132,18 (109,54 5,792,16 3,769,07 1,245,26 370,26 (66,20
Paid Claims Case Reserves IBNR Recoveries TOTAL FY 2011 CLAIMS FUND YEAR 2012 Paid Claims Case Reserves IBNR Recoveries TOTAL FY 2012 CLAIMS	(47,821) (23,958) 0 (45,695) 190,745 80,678	17,747 (99,503) 0 23,308 543,076 (206,057)	859,752 231,689 (109,545) 5,768,858 3,225,999 1,451,319 627,130	877,49 132,18 (109,54 5,792,16 3,769,07 1,245,26 370,26 (66,20
Paid Claims Case Reserves IBNR Recoveries TOTAL FY 2011 CLAIMS FUND YEAR 2012 Paid Claims Case Reserves IBNR Recoveries TOTAL FY 2012 CLAIMS FUND YEAR 2013	(47,821) (23,958) 0 (45,695) 190,745 80,678 (149,086) 0 122,337	17,747 (99,503) 0 23,308 543,076 (206,057) (256,868) 0 80,150	859,752 231,689 (109,545) 5,768,858 3,225,999 1,451,319 627,130 (66,203) 5,238,245	877,49 132,18 (109,54 5,792,16 3,769,07 1,245,26 370,26 (66,20 5,318,39
Paid Claims Case Reserves IBNR Recoveries TOTAL FY 2011 CLAIMS FUND YEAR 2012 Paid Claims Case Reserves IBNR Recoveries TOTAL FY 2012 CLAIMS	(47,821) (23,958) 0 (45,695) 190,745 80,678 (149,086) 0 122,337 25,005	17,747 (99,503) 0 23,308 543,076 (206,057) (256,868) 0 80,150 60,850	859,752 231,689 (109,545) 5,768,858 3,225,999 1,451,319 627,130 (66,203) 5,238,245 2,142,460	877,49 132,18 (109,54 5,792,16 3,769,07 1,245,26 370,26 (66,20 5,318,39 2,203,31
Paid Claims Case Reserves IBNR Recoveries TOTAL FY 2011 CLAIMS FUND YEAR 2012 Paid Claims Case Reserves IBNR Recoveries TOTAL FY 2012 CLAIMS FUND YEAR 2013 Paid Claims	(47,821) (23,958) 0 (45,695) 190,745 80,678 (149,086) 0 122,337	17,747 (99,503) 0 23,308 543,076 (206,057) (256,868) 0 80,150	859,752 231,689 (109,545) 5,768,858 3,225,999 1,451,319 627,130 (66,203) 5,238,245	877,49 132,18 (109,54 5,792,16 3,769,07 1,245,26 (66,20 5,318,39 2,203,31 974,97
Paid Claims Case Reserves IBNR Recoveries TOTAL FY 2011 CLAIMS FUND YEAR 2012 Paid Claims Case Reserves IBNR Recoveries TOTAL FY 2012 CLAIMS FUND YEAR 2013 Paid Claims Case Reserves	(47,821) (23,958) 0 (45,695) 190,745 80,678 (149,086) 0 122,337 25,005 12,293	17,747 (99,503) 0 23,308 543,076 (206,057) (256,868) 0 80,150 60,850 11,205	859,752 231,689 (109,545) 5,768,858 3,225,999 1,451,319 627,130 (66,203) 5,238,245 2,142,460 963,766	877,49 132,18 (109,54 5,792,16 3,769,07 1,245,26 (66,20 (66,20 5,318,39 2,203,31 974,97 1,085,49
Paid Claims Case Reserves IBNR Recoveries TOTAL FY 2011 CLAIMS FUND YEAR 2012 Paid Claims Case Reserves IBNR Recoveries TOTAL FY 2012 CLAIMS FUND YEAR 2013 Paid Claims Case Reserves IBNR FUND YEAR 2013 Paid Claims Case Reserves IBNR	(47,821) (23,958) 0 (45,695) 190,745 80,678 (149,086) 0 122,337 25,005 12,293 (84,302)	17,747 (99,503) 0 23,308 543,076 (206,057) (256,868) 0 80,150 60,850 11,205 (332,056)	859,752 231,689 (109,545) 5,768,858 3,225,999 1,451,319 627,130 (66,203) 5,238,245 2,142,460 963,766 1,417,546	877,49 132,18 (109,54 5,792,16 3,769,07 1,245,26 370,26 (66,20 5,318,39 2,203,31 974,97 1,085,49 (71,77
Paid Claims Case Reserves IBNR Recoveries TOTAL FY 2011 CLAIMS FUND YEAR 2012 Paid Claims Case Reserves IBNR Recoveries TOTAL FY 2012 CLAIMS FUND YEAR 2013 Paid Claims Case Reserves IBNR Recoveries TOTAL FY 2012 CLAIMS FUND YEAR 2013 Paid Claims Case Reserves IBNR Recoveries	(47,821) (23,958) 0 (45,695) 190,745 80,678 (149,086) 0 122,337 25,005 12,293 (84,302) 0	17,747 (99,503) 0 23,308 543,076 (206,057) (256,868) 0 80,150 60,850 11,205 (332,056) 0	859,752 231,689 (109,545) 5,768,858 3,225,999 1,451,319 627,130 (66,203) 5,238,245 2,142,460 963,766 1,417,546 (71,770)	877,49 132,18 (109,54 5,792,16 3,769,07 1,245,26 370,26 (66,20 5,318,39 2,203,31 974,97 1,085,49 (71,77
Paid Claims Case Reserves IBNR Recoveries TOTAL FY 2011 CLAIMS FUND YEAR 2012 Paid Claims Case Reserves IBNR Recoveries TOTAL FY 2012 CLAIMS FUND YEAR 2013 Paid Claims Case Reserves IBNR Recoveries TOTAL FY 2013 CLAIMS FUND YEAR 2013 Paid Claims Case Reserves IBNR Recoveries TOTAL FY 2013 CLAIMS FUND YEAR 2014 Paid Claims Querties TOTAL FY 2013 CLAIMS FUND YEAR 2014 Paid Claims	(47,821) (23,958) 0 (45,695) 190,745 80,678 (149,086) 0 122,337 25,005 12,293 (84,302) 0 (47,003) 96,526	17,747 (99,503) 0 23,308 543,076 (206,057) (256,868) 0 80,150 60,850 11,205 (332,056) 0 (260,001)	859,752 231,689 (109,545) 5,768,858 3,225,999 1,451,319 627,130 (66,203) 5,238,245 2,142,460 963,766 1,417,546 (71,770) 4,452,002 1,046,747	877,49 132,18 (109,54 5,792,16 3,769,07 1,245,26 370,26 (66,20 5,318,39 2,203,31 974,97 1,085,49 (71,77 4,192,00
Paid Claims Case Reserves IBNR Recoveries TOTAL FY 2011 CLAIMS FUND YEAR 2012 Paid Claims Case Reserves IBNR Recoveries TOTAL FY 2012 CLAIMS FUND YEAR 2013 Paid Claims Case Reserves IBNR Recoveries TOTAL FY 2012 CLAIMS FUND YEAR 2013 Paid Claims Case Reserves IBNR Paid Claims FUND YEAR 2014 Paid Claims Case Reserves	(47,821) (23,958) 0 (45,695) 190,745 80,678 (149,086) 0 122,337 25,005 12,293 (84,302) 0 (47,003) 96,526 (45,047)	17,747 (99,503) 0 23,308 543,076 (206,057) (256,868) 0 80,150 60,850 11,205 (332,056) 0 (260,001) 	859,752 231,689 (109,545) 5,768,858 3,225,999 1,451,319 627,130 (66,203) 5,238,245 2,142,460 963,766 1,417,546 (71,770) 4,452,002 1,046,747 1,003,661	877,49 132,18 (109,54 5,792,16 3,769,07 1,245,26 370,26 (66,20 5,318,39 2,203,31 974,97 1,085,49 (71,77 4,192,00 1,392,00 1,055,75
Paid Claims Case Reserves IBNR Recoveries TOTAL FY 2011 CLAIMS FUND YEAR 2012 Paid Claims Case Reserves IBNR Recoveries TOTAL FY 2012 CLAIMS FUND YEAR 2013 Paid Claims Case Reserves IBNR Recoveries TOTAL FY 2013 CLAIMS FUND YEAR 2013 Paid Claims Case Reserves IBNR Recoveries TOTAL FY 2013 CLAIMS FUND YEAR 2014 Paid Claims Case Reserves IBNR IBNR IBNR IBNR IBNR	(47,821) (23,958) 0 (45,695) 190,745 80,678 (149,086) 0 122,337 25,005 12,293 (84,302) 0 (47,003) 96,526 (45,047) 378,417	17,747 (99,503) 0 23,308 543,076 (206,057) (256,868) 0 80,150 60,850 11,205 (332,056) 0 (332,056) 0 (266,001) 345,260 52,093 (439,174)	859,752 231,689 (109,545) 5,768,858 3,225,999 1,451,319 627,130 (66,203) 5,238,245 2,142,460 963,766 1,417,546 (71,770) 4,452,002 1,046,747 1,003,661 3,445,596	877,49 132,18 (109,54 5,792,16 3,769,07 1,245,26 370,26 (66,20 5,318,39 2,203,31 974,97 1,085,49 (71,77 4,192,00 1,392,00 1,055,75 3,006,42
Paid Claims Case Reserves IBNR Recoveries TOTAL FY 2011 CLAIMS FUND YEAR 2012 Paid Claims Case Reserves IBNR Recoveries TOTAL FY 2012 CLAIMS FUND YEAR 2013 Paid Claims Case Reserves IBNR Recoveries TOTAL FY 2012 CLAIMS FUND YEAR 2013 Paid Claims Case Reserves IBNR Recoveries TOTAL FY 2013 CLAIMS FUND YEAR 2014 Paid Claims Case Reserves IBNR Recoveries TOTAL FY 2013 CLAIMS FUND YEAR 2014 Paid Claims Case Reserves IBNR Recoveries IBNR Recoveries	(47,821) (23,958) 0 (45,695) 190,745 80,678 (149,086) 0 122,337 25,005 12,293 (84,302) 0 (47,003) 96,526 (45,047) 378,417 (18,180)	17,747 (99,503) 0 23,308 543,076 (206,057) (256,868) 0 80,150 60,850 11,205 (332,056) 0 (260,001) (260,001) 345,260 52,093 (439,174) (18,180)	859,752 231,689 (109,545) 5,768,858 3,225,999 1,451,319 627,130 (66,203) 5,238,245 2,142,460 963,766 1,417,546 (71,770) 4,452,002 1,046,747 1,003,661 3,445,596 (16,003)	877,45 132,18 (109,54 5,792,16 3,769,07 1,245,26 (66,22 (66,22 (66,22 (5,318,35 2,203,31 974,97 1,085,45 (71,77 4,192,00 1,392,00 1,392,00 1,055,75 3,006,42 (34,18
Paid Claims Case Reserves IBNR Recoveries TOTAL FY 2011 CLAIMS FUND YEAR 2012 Paid Claims Case Reserves IBNR Recoveries TOTAL FY 2012 CLAIMS FUND YEAR 2013 Paid Claims Case Reserves IBNR Recoveries TOTAL FY 2012 CLAIMS FUND YEAR 2013 Paid Claims Case Reserves IBNR Recoveries TOTAL FY 2013 CLAIMS FUND YEAR 2014 Paid Claims Case Reserves IBNR Recoveries TOTAL FY 2013 CLAIMS FUND YEAR 2014 Paid Claims Case Reserves IBNR Recoveries IBNR Recoveries IBNR Recoveries IBNR Recoveries IBNR Recoveries TOTAL FY 2014 CLAIMS	(47,821) (23,958) 0 (45,695) 190,745 80,678 (149,086) 0 122,337 25,005 12,293 (84,302) 0 (47,003) 96,526 (45,047) 378,417	17,747 (99,503) 0 23,308 543,076 (206,057) (256,868) 0 80,150 60,850 11,205 (332,056) 0 (332,056) 0 (266,001) 345,260 52,093 (439,174)	859,752 231,689 (109,545) 5,768,858 3,225,999 1,451,319 627,130 (66,203) 5,238,245 2,142,460 963,766 1,417,546 (71,770) 4,452,002 1,046,747 1,003,661 3,445,596	877,45 132,18 (109,54 5,792,16 3,769,07 1,245,26 (66,22 (66,22 (66,22 (5,318,35 2,203,31 974,97 1,085,45 (71,77 4,192,00 1,392,00 1,392,00 1,055,75 3,006,42 (34,18
Paid Claims Case Reserves IBNR Recoveries TOTAL FY 2011 CLAIMS FUND YEAR 2012 Paid Claims Case Reserves IBNR Recoveries TOTAL FY 2012 CLAIMS FUND YEAR 2013 Paid Claims Case Reserves IBNR Recoveries TOTAL FY 2012 CLAIMS FUND YEAR 2013 Paid Claims Case Reserves IBNR Recoveries TOTAL FY 2013 CLAIMS FUND YEAR 2014 Paid Claims Case Reserves IBNR Recoveries TOTAL FY 2013 CLAIMS FUND YEAR 2014 Paid Claims Case Reserves IBNR Recoveries TOTAL FY 2014 CLAIMS FUND YEAR 2015	(47,821) (23,958) 0 (45,695) 190,745 80,678 (149,086) 0 122,337 25,005 12,293 (84,302) 0 (47,003) 96,526 (45,047) 378,417 (18,180) 411,716	17,747 (99,503) 0 23,308 543,076 (206,057) (256,868) 0 80,150 60,850 11,205 (332,056) 0 (260,001) 345,260 52,093 (439,174) (18,180) (60,000)	859,752 231,689 (109,545) 5,768,858 3,225,999 1,451,319 627,130 (66,203) 5,238,245 2,142,460 963,766 1,417,546 (71,770) 4,452,002 1,046,747 1,003,661 3,445,596 (16,003)	877,45 132,18 (109,54 5,792,16 3,769,07 1,245,26 (66,22 (66,22 (66,22 (65,22 (71,77 1,085,45 (71,77 4,192,00 1,392,00 1,392,00 1,055,75 3,006,42 (34,18 5,420,00
Paid Claims Case Reserves IBNR Recoveries TOTAL FY 2011 CLAIMS FUND YEAR 2012 Paid Claims Case Reserves IBNR Recoveries TOTAL FY 2012 CLAIMS FUND YEAR 2013 Paid Claims Case Reserves IBNR Recoveries TOTAL FY 2012 CLAIMS FUND YEAR 2013 Paid Claims Case Reserves IBNR Recoveries TOTAL FY 2013 CLAIMS FUND YEAR 2014 Paid Claims Case Reserves IBNR Recoveries TOTAL FY 2013 CLAIMS FUND YEAR 2014 Paid Claims Case Reserves IBNR Recoveries TOTAL FY 2014 CLAIMS FUND YEAR 2015 Paid Claims	(47,821) (23,958) 0 (45,695) 190,745 80,678 (149,086) 0 122,337 25,005 12,293 (84,302) 0 (47,003) 96,526 (45,047) 378,417 (18,180) 411,716	17,747 (99,503) 0 23,308 543,076 (206,057) (256,868) 0 80,150 60,850 11,205 (332,056) 0 (260,001) 	859,752 231,689 (109,545) 5,768,858 3,225,999 1,451,319 627,130 (66,203) 5,238,245 2,142,460 963,766 1,417,546 (71,770) 4,452,002 1,046,747 1,003,661 3,445,596 (16,003)	877,49 132,18 (109,54 5,792,16 3,769,07 1,245,26 (66,20 5,318,39 2,203,31 974,97 1,085,49 (71,77 4,192,00 1,392,00 1,392,00 1,392,00 1,055,75 3,006,42 (34,18 5,420,00
Paid Claims Case Reserves IBNR Recoveries TOTAL FY 2011 CLAIMS FUND YEAR 2012 Paid Claims Case Reserves IBNR Recoveries TOTAL FY 2012 CLAIMS FUND YEAR 2013 Paid Claims Case Reserves IBNR Recoveries TOTAL FY 2013 CLAIMS FUND YEAR 2013 Paid Claims Case Reserves IBNR Recoveries TOTAL FY 2013 CLAIMS FUND YEAR 2014 Paid Claims Case Reserves IBNR Recoveries TOTAL FY 2014 CLAIMS FUND YEAR 2014 Paid Claims Case Reserves IBNR Recoveries TOTAL FY 2014 CLAIMS FUND YEAR 2015 Paid Claims Case Reserves IBNR Recoveries TOTAL FY 2014 CLAIMS	(47,821) (23,958) 0 (45,695) 190,745 80,678 (149,086) 0 122,337 25,005 12,293 (84,302) 0 (47,003) 96,526 (45,047) 378,417 (18,180) 411,716 	17,747 (99,503) 0 23,308 543,076 (206,057) (256,868) 0 0 80,150 60,850 11,205 (332,056) 0 (332,056) 0 (260,001) (260,001) (439,174) (18,180) (60,000) 	859,752 231,689 (109,545) 5,768,858 3,225,999 1,451,319 627,130 (66,203) 5,238,245 2,142,460 963,766 1,417,546 (71,770) 4,452,002 1,046,747 1,003,661 3,445,596 (16,003)	877,49 132,18 (109,54 5,792,16 3,769,07 1,245,26 (66,20 5,318,39 2,203,31 974,97 1,085,49 (71,77 4,192,00 1,392,00 1,055,75 3,006,42 (34,18 5,420,00 206,09 314,54
Paid Claims Case Reserves IBNR Recoveries TOTAL FY 2011 CLAIMS FUND YEAR 2012 Paid Claims Case Reserves IBNR Recoveries TOTAL FY 2012 CLAIMS FUND YEAR 2013 Paid Claims Case Reserves IBNR Recoveries TOTAL FY 2012 CLAIMS FUND YEAR 2013 Paid Claims Case Reserves IBNR Recoveries TOTAL FY 2013 CLAIMS FUND YEAR 2014 Paid Claims Case Reserves IBNR Recoveries TOTAL FY 2014 CLAIMS FUND YEAR 2015 Paid Claims Case Reserves IBNR Recoveries TOTAL FY 2014 CLAIMS FUND YEAR 2015 Paid Claims Case Reserves IBNR Recoveries TOTAL FY 2014 CLAIMS FUND YEAR 2015 Paid Claims	(47,821) (23,958) 0 (45,695) 190,745 80,678 (149,086) 0 122,337 25,005 12,293 (84,302) 0 (47,003) 96,526 (45,047) 378,417 (18,180) 411,716 154,606 80,986 465,702	17,747 (99,503) 0 23,308 543,076 (206,057) (256,868) 0 0 80,150 (332,056) 0 (332,056) 0 (332,056) 0 (332,056) 0 (260,001) (260,001) (439,174) (18,180) (439,174) (18,180) (60,000) 206,092 314,542 1,037,616	859,752 231,689 (109,545) 5,768,858 3,225,999 1,451,319 627,130 (66,203) 5,238,245 2,142,460 963,766 1,417,546 (71,770) 4,452,002 1,046,747 1,003,661 3,445,596 (16,003)	877,49 132,18 (109,54 5,792,16 3,769,07 1,245,26 370,26 (66,20 5,318,39 2,203,31 974,97 1,085,49 (71,77 4,192,00 1,392,00 1,055,75 3,006,42 (34,18 5,420,00 206,09 314,54 1,037,61
Paid Claims Case Reserves IBNR Recoveries TOTAL FY 2011 CLAIMS FUND YEAR 2012 Paid Claims Case Reserves IBNR Recoveries TOTAL FY 2012 CLAIMS FUND YEAR 2013 Paid Claims Case Reserves IBNR Recoveries TOTAL FY 2013 CLAIMS FUND YEAR 2013 Paid Claims Case Reserves IBNR Recoveries TOTAL FY 2013 CLAIMS FUND YEAR 2014 Paid Claims Case Reserves IBNR Recoveries TOTAL FY 2014 CLAIMS FUND YEAR 2014 Paid Claims Case Reserves IBNR Recoveries TOTAL FY 2014 CLAIMS FUND YEAR 2015 Paid Claims Case Reserves IBNR Recoveries TOTAL FY 2014 CLAIMS	(47,821) (23,958) 0 (45,695) 190,745 80,678 (149,086) 0 122,337 25,005 12,293 (84,302) 0 (47,003) 96,526 (45,047) 378,417 (18,180) 411,716 	17,747 (99,503) 0 23,308 543,076 (206,057) (256,868) 0 0 80,150 60,850 11,205 (332,056) 0 (332,056) 0 (260,001) (260,001) (439,174) (18,180) (60,000) 	859,752 231,689 (109,545) 5,768,858 3,225,999 1,451,319 627,130 (66,203) 5,238,245 2,142,460 963,766 1,417,546 (71,770) 4,452,002 1,046,747 1,003,661 3,445,596 (16,003)	4,892,02 877,49 132,18 (109,54 5,792,16 3,769,07 1,245,26 370,26 (66,20 5,318,39 2,203,31 974,97 1,085,49 (71,77 4,192,00 1,392,00 1,055,75 3,006,42 (34,18 5,420,00 206,09 314,54 1,037,61

CAMDEN J	OINT INSURAN	NCE FUND				
Fixed Income Portfolio	Summary and R	-		3/31/2015		
			For Month End			
					This	
	2012	2013	2014	Last Month	Month	
CAMDEN JOINT INSURANCE FUND						
Total Cash Balance (millions)	12.21	13.39	14.32	17.53	17.15	
Fixed Income Portfolio TD			1.00	1.00		
Investments (millions), Book Value	8.00	4.00	4.92	4.00	4.00	
Avge maturity (years)	2.52	2.07	1.51	1.35	1.26	
Unrealized gain/(loss) (%)	1.35	1.30	0.89	0.69	0.70	
Purchase/Book yield (%)	1.00	1.40	1.40	1.40	1.40	
Realized gain/(loss) (%)	0.00	0.00	0.00	0.00	0.00	
Total Yield (Market)	2.35	2.70	2.29	2.09	2.10	
MEL PORTFOLIO						
Total Cash Balance (millions)	73.43	64.22	72.15	67.90	64.46	
Fixed Income Portfolio Wells Fargo 2013-2015						
Investments (millions), Book Value	56.97	50.13	48.09	51.16	56.97	
Avge maturity (years) ***	2.61	2.04	1.90	2.04	1.94	
Unrealized gain/(loss) (%)	0.63	-0.30	-0.06	0.05	0.25	
Purchase/Book yield (%)	0.80	0.65	0.82	0.86	0.87	
Realized gain/(loss) (%)	0.00	0.00	0.00	0.00	0.00	
Total Yield (Market)	1.43	0.35	0.76	0.91	1.12	
COMPARATIVE RATES (%)						
Cash & Cash Equivalents						
NJ Cash Mgnt Fund *	0.06	0.06	0.69	0.07	0.07	
TD Money Market	0.05	0.00	0.01	0.01	0.07	
TD Bank Deposits	Unavailable **	Unavailable **		Unavailable **	Unavailable *:	
Treasury Issues						
1 year bills	0.17	0.13	0.12	0.22	0.25	
3 year notes	0.38	0.54	0.90	0.99	1.02	
5 year notes	0.76	1.17	1.64	1.47	1.52	
Merrill Lynch US Govt 1-3 years ^	0.51	0.37	0.63	-2.50	2.76	

			Can	iden Joint Insurance H	Fund			
			CLAIM	S MANAGEMENT R	EPORT			
			EXPECTI	ED LOSS RATIO AN	VALYSIS			
				AS OF	April 30, 2015			
					• · · · ·			
	CEC CLODED	AT DETENTIO	T.					
FUND YEAR 2011 LOS	SES CAPPED			1000		MONT	10	
		Limited	52	MONTH	51	MONTH	40	MONTH
	Budget	Incurred	Actual	TARGETED	Actual	TARGETED	Actual	TARGETED
		Current		pr-15	31-Mar-15		30-A _I	1
PROPERTY	493,199	458,167	92.90%	100.00%	92.90%	100.00%	92.87%	100.00%
GEN LIABILITY	1,300,364	1,433,737	110.26%	96.51%	108.33%	96.38%	85.48%	92.48%
AUTO LIABILITY	420,271	254,677	60.60%	93.94%	60.60%	93.62%	29.23%	89.30%
WORKER'S COMP	3,404,221	3,542,089	104.05%	99.62%	103.94%	99.57%	99.45%	98.70%
TOTAL ALL LINES	5,618,056	5,688,671	101.26%	98.51%	100.75%	98.42%	90.39%	96.67%
NET PAYOUT %	\$4,814,394		85.70 %					
FUND YEAR 2012 LOS	SES CAPPED	AT RETENTIO	N					
		Limited	40	MONTH	39	MONTH	28	MONTH
	Budget	Incurred	Actual	TARGETED	Actual 31-Mar-15	TARGETED	Actual	TARGETED
DDODEDTY	10/10/1	Current		.pr-15		100.0011	30-AI	1
PROPERTY	486,359	323,395	66.49%	100.00%	66.49%	100.00%	61.33%	100.00%
GEN LIABILITY	1,338,095	1,030,303	77.00%	92.48%	77.00%	91.95%	21.50%	83.56%
AUTO LIABILITY	388,406	548,046	141.10%	89.30%	139.25%	88.81%	74.15%	81.06%
WORKER'S COMP	3,528,729	3,052,631	86.51%	98.70%	86.53%	98.57%	79.77%	95.79%
TOTAL ALL LINES	5,741,588	4,954,375	86.29%	96.72%	86.18%	96.49%	64.25%	92.30%
NET PAYOUT %	\$3,738,882		65.12%					
FUND YEAR 2013 LOS	SES CAPPED							
		Limited	28	MONTH	27	MONTH	16	MONTH
	Budget	Incurred	Actual	TARGETED	Actual	TARGETED	Actual	TARGETED
		Current		.pr-15	31-Mar-15		30-A _I	
PROPERTY	535,713	400,718	74.80%	100.00%	74.56%	100.00%	77.51%	96.65%
GEN LIABILITY	1,423,316	308,503	21.67%	83.56%	20.87%	82.70%	11.01%	67.85%
AUTO LIABILITY	377,258	52,852	14.01%	81.06%	13.11%	80.03%	12.98%	62.03%
WORKER'S COMP	3,913,656	2,334,276	59.64%	95.79%	60.32%	95.33%	53.19%	81.73%
TOTAL ALL LINES	6,249,943	3,096,349	49.54%	92.48%	49.70%	91.93%	43.24%	78.66%
NET PAYOUT %	\$2,208,476		35.34%					
FUND YEAR 2014 LOS	SES CAPPED							
		Limited	16	MONTH	15	MONTH	4	MONTH
	Budget	Incurred	Actual	TARGETED	Actual	TARGETED	Actual	TARGETED
		Current		pr-15	31-Mar-15		30-A _I	1
PROPERTY	591,500	388,862	65.74%	96.65%	65.95%	96.43%	17.18%	30.00%
GEN LIABILITY	1,405,625	238,358	16.96%	67.85%	17.04%	66.07%	1.12%	10.00%
AUTO LIABILITY	350,875	61,368	17.49%	62.03%	18.70%	59.58%	11.28%	10.00%
WORKER'S COMP	3,909,782	1,761,019	45.04%	81.73%	43.95%	78.67%	3.23%	6.00%
TOTAL ALL LINES	6,257,782	2,449,608	39.14%	78.91%	38.57%	76.45%	4.52%	9.39%
NET PAYOUT %	\$1,438,337		22.98%					
FUND YEAR 2015 LOS	SES CAPPED	1						
		Limited	4	MONTH	3	MONTH	-8	MONTH
	Budget	Incurred	Actual	TARGETED	Actual	TARGETED	Actual	TARGETED
		Current	30-A	.pr-15	31-Mar-15		30-A _I	pr-14
PROPERTY	543,000	254,432	46.86%	30.00%	32.93%	23.00%	N/A	N/A
	1,419,000	33,060	2.33%	10.00%	0.40%	6.00%	N/A	N/A
GEN LIABILITY	1	16.040	4.53%	10.00%	3.90%	6.00%	N/A	N/A
GEN LIABILITY AUTO LIABILITY	337,000	15,249	4.0070	10.0070				
AUTO LIABILITY	337,000	511,010	13.63%	6.00%	8.62%	3.00%	N/A	N/A

2015 LOST TIME ACCIDENT FREQUENCY ALL JIFS								
		April 30, 2015						
	2015	2014	2013	TOTAL				
	LOST TIME	LOST TIME	LOST TIME	RATE *				
FUND	FREQUENCY	FREQUENCY	FREQUENCY	2015 - 2013				
NJ PUBLIC HOUSING	1.39	2.67	2.34	2.35				
TRI-COUNTY	1.54	1.84	1.99	1.86				
ATLANTIC	1.55	2.72	2.70	2.55				
SUBURBAN ESSEX	1.56	2.45	2.49	2.34				
N.J.U.A.	1.59	2.68	2.30	2.36				
CENTRAL	1.78	2.38	2.54	2.36				
OCEAN	1.79	2.19	2.36	2.20				
MORRIS	2.00	1.93	1.62	1.81				
BURLINGTON	2.00	1.52	1.59	1.62				
MONMOUTH	2.15	2.19	1.42	1.85				
SOUTH BERGEN	2.37	2.41	2.56	2.47				
BERGEN	2.46	2.28	1.89	2.14				
SUBURBAN MUNICIPAL	2.55	1.64	1.91	1.89				
CAMDEN	2.97	1.93	1.95	2.08				
PROF MUN MGMT	5.04	2.14	2.88	2.87				
AVERAGE	2.18	2.20	2.17	2.18				

_					DATA VALU		April 30, 2015				
			**	#CLAIMS FOR	Y.T.D. LOST TIME	2015 Lost time	2014 LOST TIME	2013 LOST TIME			TOTAL RATE
P	1EMBER_ID	MEMBER	*	4/30/2015	ACCIDENTS	FREQUENCY	FREQUENCY	FREQUENCY		MEMBER	2015 - 2013
1	87	AUDUBON		0	0	0.00	1.37	1.36	1	AUDUBON	1.16
2	88	AUDUBON PARK		0	0	0.00	0.00	0.00	2	AUDUBON PARK	0.00
3	91	BERLIN BOROUGH		0	0	0.00	0.00	0.00	3	BERLIN BOROUGH	0.00
4	92	BERLIN TOWNSHIP		0	0	0.00	3.90	2.56	4	BERLIN TOWNSHIP	2.75
5	93	BROOKLAWN		0	0	0.00	1.55	0.00	5	BROOKLAWN	0.67
6	94	CHESILHURST		0	0	0.00	3.08	0.00	6	CHESILHURST	1.41
7	96	COLLINGSWOOD		0	0	0.00	0.66	1.07	7	COLLINGSWOOD	0.76
8	97	GIBBSBORO		0	0	0.00	0.00	0.00	8	GIBBSBORO	0.00
9	102	HI-NELLA		0	0	0.00	0.00	3.28	9	HI-NELLA	1.43
10	105	LINDENWOLD		0	0	0.00	5.03	5.08	10	LINDENWOLD	4.36
11	106	MAGNOLIA		0	0	0.00	0.00	1.97	11	MAGNOLIA	0.89
12	107	MEDFORD LAKES		0	0	0.00	1.79	2.13	12	MEDFORD LAKES	1.73
13	108	MERCHANTVILLE		0	0	0.00	0.00	0.00	13	MERCHANTVILLE	0.00
14	109	MOUNT EPHRAIM		0	0	0.00	1.49	0.00	14	MOUNT EPHRAIM	0.63
15	111	PINE HILL		0	0	0.00	0.00	1.98	15	PINE HILL	0.81
6	112	RUNNEMEDE		0	0	0.00	1.86	0.91	16	RUNNEMEDE	1.17
17	113	SOMERDALE		0	0	0.00	2.88	1.44	17	SOMERDALE	1.87
18	117	WOODLYNNE		0	0	0.00	2.11	4.26	18	WOODLYNNE	2.71
19	451	TAVISTOCK		0	0	0.00	0.00	0.00	19	TAVISTOCK	0.00
20	457	PINE VALLEY		0	0	0.00	0.00	0.00	20	PINE VALLEY	0.00
21	99	HADDON		1	1	2.03	0.67	0.00	21	HADDON	0.62
22	98	GLOUCESTER		0	1	2.51	1.29	1.99	22	GLOUCESTER	1.74
23	89	BARRINGTON		0	1	2.71	3.27	0.94	23	BARRINGTON	2.26
24	101	HADDONFIELD		0	1	4.05	1.46	2.90	24	HADDONFIELD	2.34
25	110	OAKLYN		0	1	4.41	1.43	0.00	25	OAKLYN	1.26
26	584	CHERRY HILL FIRE DIST		1	3	4.97	1.19	3.23	26	CHERRY HILL FIRE D	2.65
7	90	BELLMAWR		1	3	5.44	2.35	1.59	27	BELLMAWR	2.41
8	114	VOORHEES		0	3	6.64	1.38	4.88	28	VOORHEES	3.60
29	115	WINSLOW		0	6	8.11	4.04	1.83	29	WINSLOW	3.69
0	565	CAMDEN PARKING AUT		1	1	8.57	5.00	7.41	30	CAMDEN PARKING A	6.51
31	95	CLEMENTON		0	1	8.96	4.72	1.59	31	CLEMENTON	3.63
32	104	LAWNSIDE		1	2	11.76	3.70	3.77	32	LAWNSIDE	4.84
33	103	LAUREL SPRINGS		0	2	16.22	0.00	0.00	33	LAUREL SPRINGS	2.01
34	564	CHERRY HILL .	•						34	CHERRY HILL	
Т	otals:			5	26	2.97	1.93	1.95			2.0
-	Member de Member h	= ((Y.T.D. LOST TIME / pes not participate in t nas a higher Self Insure WAS NOT ACTIVE FO	the Fl ed Re	UND for ₩o etention for	rkers' Comp Workers' Co	coverage		report			
			/n 1/1								
	014 Loss requency	Time Accident as of		April 29,	2014	1.29					

Data Valued As of :	May 15, 201	5				
Total Participating Members	34					
Complaint	34					
Percent Compliant	100.00%					
			01/01/15		2015	
	2015		EPL		POL	Co-Insurance
Member Name	Compliant	De	ductible	[Deductible	01/01/15
AUDUBON	Yes	\$	2,500	\$		0%
AUDUBON PARK	Yes	\$	2,500	Ψ \$		0%
BARRINGTON	Yes	\$	20,000	Ψ \$		20% of 1st 250K
BELLMAWR	Yes	\$	20,000	Ψ \$		20% of 1st 250K
BERLIN BOROUGH	Yes	\$	20,000	\$		20% of 1st 100K
BERLIN TOWNSHIP	Yes	\$	20,000	\$		20% of 1st 250K
BROOKLAWN	Yes	\$	20,000	\$		20% of 1st 250K
CAMDEN PARKING AUTHORITY	Yes	\$	20,000	\$		20% of 1st 250K
CHERRY HILL	Yes	\$	20,000	\$		20% of 1st 250K
	Yes	\$	20,000	\$		20% of 1st 250K
CHESILHURST	Yes	\$	20,000	\$		20% of 1st 250K
CLEMENTON	Yes	\$	75,000	\$		20% of 1st 250K
COLLINGSWOOD	Yes	\$	20,000	\$		20% of 1st 250K
GIBBSBORO	Yes	\$	5,000	\$		20% of 1st 100K
GLOUCESTER	Yes	\$	20,000	\$		20% of 1st 250K
HADDON	Yes	\$	10,000	\$		20% of 1st 100K
HADDONFIELD	Yes	\$	20,000	\$		20% of 1st 250K
HI-NELLA	Yes	\$	20,000	\$		20% of 1st 250K
LAUREL SPRINGS	Yes	\$	20,000	\$		0%
LAWNSIDE	Yes	\$	75,000	\$		20% of 1st 250K
LINDENWOLD	Yes	\$	15,000	\$		0%
MAGNOLIA	Yes	\$	20,000	\$		20% of 1st 250K
MEDFORD LAKES	Yes	\$	20,000	\$		20% of 1st 250K
MERCHANTVILLE	Yes	\$	20,000	\$		20% of 1st 250K
MOUNT EPHRAIM	Yes	\$	20,000	\$		20% of 1st 250K
DAKLYN	Yes	\$	2,500	\$		0%
PINE HILL	Yes	\$	75,000	\$		20% of 1st 250K
	Yes	\$	2,500	\$		0%
RUNNEMEDE	Yes	\$	20,000	\$		20% of 1st 250K
SOMERDALE	Yes	\$	20,000	\$		20% of 1st 250K
TAVISTOCK	Yes	\$	20,000	\$		20% of 1st 250K
VOORHEES	Yes	\$	7,500	\$		20% of 1st 100K
WINSLOW	Yes	\$	20,000	\$		20% of 1st 250K
WOODLYNNE	Yes	\$	20,000	\$		20% of 1st 250K

Camden JIF 2015 FUND COMMISSIONERS

MEMBER	FUND COMMISSIONER	ALTERNATE FUND COMMISSIONER
Audubon	David Taraschi	Jen Dawson
Audubon Park	Sandy Hook	
Barrington	Terry Shannon	
Bellmawr	Louis. P. DiAngelo	
Berlin Boro	Millard Wilkinson	Gary Knight
Berlin Twp	Catherine Underwood	
Brooklawn	Michael Mevoli	
Camden Cty Parking Athy	Willie Hunter	Ethel Kemp
Cherry Hill	Lenore Rosner	Ari Messinger
Cherry Hill Fire District	John Foley	
Chesilhurst	Michael Blunt	
Clementon	Lorraine Boyer	Jenai Johnson
Collingswood	M. James Maley	Keith Hastings
Gibbsboro	Jack Flynn	Anne Levy
Gloucester	Jack Lipsett	William P. James
Haddon Twp	John Foley	
Haddonfield	Neal Rochford	Sharon McCullough
Hi-Nella	Phyllis Twisler	
Laurel Springs	Tom Barbera	Ken Cheeseman
Lawnside	Tyrone Wakefield	
Lindenwold	Robert Lodovici	Dawn Thompson
Magnolia	Richard Michielli	
Medford Lakes	Julie Keizer	
Merchantville	Edward Brennan	
Mt. Ephraim	M. Joseph Wolk	
Oaklyn	Ron Aron	Bonnie Taft
Pine Hill	Patricia Hendricks	
Pine Valley	Robert Mather	
Runnemede	Eleanor Kelly	Nick Kappatos
Somerdale	M. Gary Passante	
Tavistock	Terry Shannon	
Voorhees	Lawrence Spellman	Mario DiNatle
Winslow	Joseph Gallagher	
Woodlynne	Jerald Fuentes	

Camden County Municipal Joint Insurance Fund <u>Annual</u> Regulatory Filing Check List Year 2015 as of May 1, 2015

Item	Filing Status
Budget	Filed 3/9
Assessments	Filed 3/9
Actuarial Certification	To be Filed in July
Reinsurance Policies	To be Filed in June
Fund Commissioners	Filed 3/9
Fund Officers	Filed 3/9
Renewal Resolutions	Filed
New Members	None
Withdrawals	None
2015 Risk Management Plan	Filed 3/9
2015 Risk Manager Contracts	In Process of Collection
2015 Certification of Professional Contracts	To be Filed
Unaudited Financials	To be Filed
Annual Audit	To be Filed in July
State Comptroller Audit Filing	To be Filed in July
Ethics Filing	On Line Filing

AS OF May 15, 2015				
A5 01 May 15, 2015		Resolution	Agreement	Contract
MUNICIPALITY	RISK MANAGEMENT CONSULTANT	Received	Received	Term date
AUDUBON	HARDENBERGH INSURANCE GROUP	01/26/15	01/26/15	12/31/15
AUDUBON PARK	ASSOCIATED INSURANCE PARTNERS	1/26/2015	1/26/2015	12/31/15
BARRINGTON	CONNER STRONG & BUCKELEW	3/27/2015	3/27/2015	12/31/15
BELLMAWR	CONNER STRONG & BUCKELEW	3/2//2013	2/6/2015	12/31/15
BERLIN BOROUGH	EDGEWOOD ASSOCIATES		02/06/15	12/31/15
BERLIN TOWNSHIP	CONNER STRONG & BUCKELEW		02/06/15	12/31/15
BROOKLAWN	CONNER STRONG & BUCKELEW		02/06/15	12/31/15
CHERRY HILL	CONNER STRONG & BUCKELEW	2/6/2015	2/6/2015	12/31/15
	CONNER STRONG & BUCKELEW	3/27/2015	3/27/2015	12/31/15
CHESILHURST	EDGEWOOD ASSOCIATES	2/6/2015	2/6/2015	12/31/15
CITY OF CAMDEN PARKING AUTHORITY		02/06/15	02/06/15	12/31/15
CLEMENTON	HARDENBERGH INSURANCE GROUP	01/26/15	01/26/15	12/31/15
COLLINGSWOOD	CONNER STRONG & BUCKELEW	04/27/15	02/06/15	12/31/15
GIBBSBORO	LEONARD O'NEIL INSURANCE GROUP	03/27/15	03/27/15	12/31/15
GLOUCESTER CITY	CONNER STRONG & BUCKELEW	2/6/2015	2/6/2015	12/31/15
HADDON	WAYPOINT INSURANCE SERVICES	1/12/2015	1/12/2015	12/31/15
HADDONFIELD	HENRY BEAN & SONS	01/08/15	01/08/15	12/31/15
HI-NELLA	CONNER STRONG & BUCKELEW		02/06/15	12/31/15
LAUREL SPRINGS	HARDENBERGH INSURANCE GROUP	01/26/15	01/26/15	12/31/15
LAWNSIDE	M&C INSURANCE AGENCY	02/06/15	02/06/15	02/05/16
LINDENWOLD	HARDENBERGH INSURANCE GROUP	01/26/15	01/26/15	12/31/15
MAGNOLIA	CONNER STRONG & BUCKELEW		02/06/15	12/31/15
MEDFORD LAKES	CONNER STRONG & BUCKELEW	02/06/15	3/1/2015	12/31/15
MERCHANTVILLE	CONNER STRONG & BUCKELEW		2/6/2015	12/31/15
MOUNT EPHRIAM	CONNER STRONG & BUCKELEW		7/1/2014	05/15/15
OAKLYN	HARDENBERGH INSURANCE GROUP	1/26/2015	1/26/2015	12/31/15
PINE HILL	CONNER STRONG & BUCKELEW		3/4/2015	12/31/15
PINE VALLEY	HENRY BEAN & SONS	2/6/2015	2/6/2015	12/31/15
RUNNEMEDE	CONNER STRONG & BUCKELEW		2/5/2015	12/31/15
SOMERDALE	CONNER STRONG & BUCKELEW		2/6/2015	12/31/15
TAVISTOCK	CONNER STRONG & BUCKELEW	1/8/2013	1/8/2013	12/31/16
VOORHEES	HARDENBERGH INSURANCE GROUP	03/03/15	3/3/2015	12/31/15
WINSLOW	CONNER STRONG & BUCKELEW	1/9/2015	2/6/2015	12/31/15
WOODLYNNE	ASSOCIATED INSURANCE PARTNERS	1/26/2015	1/26/2015	12/31/15

Blank - Indicates that a Resolution and/or Agreement is not on file with the fund office yet.

RESOLUTION NO. 15-17

CAMDEN COUNTY MUNICIPAL JOINT INSURANCE FUND (hereafter referred to as "THE FUND")

AMENDING THE FISCAL MANAGEMENT PLAN

FOR THE 2015 FUND YEAR

WHEREAS, The FUND is duly constituted as a Municipal Joint Insurance Fund, as permitted under the laws promulgated by the State of New Jersey, (N.J.S.A. 40A-36, et.seq.); and

WHEREAS, The FUND is subject to the requirements contained within the Local Fiscal Affairs Law (N.J.S.A. 40A-5, et.seq.); and

WHEREAS the Fund's Governing Body appoint professionals for the 2015 Fund Year including authorized signers; and

WHEREAS, the Fund appointed a new Treasurer and needs to amend the signers on the accounts; and

NOW, THEREFORE, the following are authorized as signers on Fund accounts:

Michael Mevoli,ChairpersonM. James Maley, Jr.,SecretaryTerry ShannonCommissionerElizabeth PigliacelliTreasurer

MICHAEL MEVOLI, Chairperson

Attest:

M. JAMES MALEY, JR., Secretary



- Date: May 6, 2015
- To: Fund Commissioners Municipal Excess Liability Joint Insurance Fund & Affiliated JIFs
- From: Executive Director
- Re: Robyn Walcoff, Esq. will assume Mary Lou Doner's responsibilities upon her retirement

As previously reported, Mary Lou Doner, Vice President of Claims is retiring on July 1st after almost 30 years service to the MEL and affiliated local JIFs. Mary Lou was one of most significant professionals in the development of the MEL and is especially well respected by both the Fund Commissioners and the other Fund Professionals. Best wishes to Mary Lou in her future endeavors. She will be missed!

We are pleased to announce that Robyn Walcoff will succeed Mary Lou Doner. Robyn has a law degree from George Washington University and over ten years of claim experience beginning with the law firm of White and Williams. From there, Robyn joined the ACE insurance company as Claims Representative specializing in reinsurance before moving over to Conner Strong & Buckelew as a Claims Consultant. In that capacity, she was responsible for public entity claims involving the County Excess Liability JIF (CEL) and is experienced in both Title 59 and New Jersey Workers' Compensation.

Please join me in welcoming Robyn to the MEL management team.



2015 Elected Officials Online Training Instructions

While we recommend that public officials attend a training class, the MEL is also making available an on-line training program for elected officials and authority commissioners to earn their \$250 training credit. Please follow the steps below to access the program. To receive credit, the program must be completed by June 1, 2015.

Step 1: Go to the MEL's website http://njmel.org/

Step 2: On the MEL homepage, click on the MSI logo at the top to access the MSI page.

Step 3: On the MSI page, click "MSI Login" to access the login page.

Step 4: Login to access the Welcome Page. If you have taken MSI classes in the past, enter your username and password. If you do not know your username/password, check with your Training Administrator or call the MSI Helpline listed below. If you are new, click "I am a new user." Complete the fields and you will receive a confirmation email with your username and password.

Step 5: On the Welcome Page, click on "MSI On-line Training Courses" on the lower right to access the course selection page.

Step 6: On the course selection page, click "Employment Practices Liability" on the left. Then click "enroll" on the right.

Step 7: The program will now thank you for enrolling. Hit "Click here" to go to your authorized course list.

Step 8: On your authorized course list, click "Employment Practices Liability" to access the course.

Step 9: When the course appears, click the start symbol in the middle of the screen to begin the course.

You must complete the entire program and the affidavit at the end of the program to receive credit. If you need additional assistance please call the MSI help line at (866) 661-5120 during business hours.

The Power of Collaboration



This summer thousands of children will enjoy their days at camps run by local municipalities throughout New Jersey.

Camp counselors can now more easily prepare for the challenge — thanks to Gregory Franz, Administrator of Edgewater, a South Bergen JIF member, and Judith Leblein Josephs, City of Summit Director of Community Programs, a Suburban Municipal JIF member.

With the support of the MEL Safety Institute, Gregory and Judith led the effort to make a series of training programs for camp counselors available online — well in advance of the busy summer season. Programs cover a broad range of safety issues that counselors face every day — short, informative and easy to understand, and available on demand for a group or an individual.

All MEL member towns can take advantage of this new resource - at no charge.

For more information or to take a course, visit the MEL Safety Institute at www.njmel.org.

The power of collaboration: working together to ensure our children's safety and a summer of fun.

THE MUNICIPAL EXCESS LIABILITY JOINT INSURANCE FUND

Committed to safety as a way of life at the workplace and in your community



NJMEL.ORG

RESOLUTION NO. 15-16

CAMDEN COUNTY MUNICIPAL JOINT INSURANCE FUND BILLS LIST – MAY

WHEREAS, the Treasurer has certified that funding is available to pay the following bills:

BE IT RESOLVED that the Camden County Municipal Joint Insurance Fund's Executive Board, hereby authorizes the Fund treasurer to issue warrants in payment of the following claims; and

FURTHER, that this authorization shall be made a permanent part of the records of the Fund.

FUND YEAR 2 CheckNumber	014 VendorName	<u>Comment</u>	<u>InvoiceAmount</u>
007577 007577	CAMDEN COUNTY	2014 SAFETY INCENTIVE AWARD	1,500.00- 1,500.00-
007599 007599	CAMDEN CITY PARKING AUTHORITY	2014 SAFETY INCENTIVE AWARD	1,500.00 1,500.00
007561 007561	TAVISTOCK COUNTRY CLUB	VOIDED	1,000.00- 1,000.00-
007600 007600	TAVISTOCK BOROUGH	2014 SAFETY INCENTIVE AWARD	1,000.00 1,000.00

TOTAL PAYMENTS FY 2014

FUND YEAR 2015 CheckNumber VendorName Comment **InvoiceAmount** 007601 CLAIMS ADMIN - 05/2015 007601 COMPSERVICES, INC. 30,833.33 30,833.33 007602 007602 J.A. MONTGOMERY RISK CONTROL LOSS CONTROL SERVICES - 05/2015 10,660.10 10,660.10 007603 PERMA RISK MANAGEMENT SERVICES 007603 POSTAGE FEE 04/2015 24.99 PERMA RISK MANAGEMENT SERVICES 007603 EXECUTIVE DIRECTOR - 05/2015 28,833.25 28,858.24 007604 007604 THE ACTUARIAL ADVANTAGE ACTUARIAL CONSULTING FEE 05/2015 3,705.50 3,705.50

- 0 -

007605			
007605	BROWN & CONNERY, LLP	EPL TRAINING - 03/2015	2,433.07
007605	BROWN & CONNERY, LLP	ATTORNEY EXPENSE - 04/2015	83.35
007605	BROWN & CONNERY, LLP	ATTTORNEY FEE 04/2015	1,654.75
007605	BROWN & CONNERY, LLP	LITIGATION MANAGEMENT - 04/2015	1,865.06
			6,036.23
007606			
007606	ELIZABETH PIGLIACELLI	TREASURER FEE 05/2015	1,666.66
			1,666.66
007607			
007607	COURIER POST	ACCT: CHL-083028 - 05/15 - LEGAL NOTICE	61.50
			61.50
007608 007608	SPARK CREATIVE GROUP	WEBSITE HOSTING& DOMAIN MANAGEMENT 05/1	5 375.00
007008	SPARK CREATIVE GROUP	website hostino& Domain manadement 05/1	575.00
007609			375.00
007609	CONSOLIDATED SERVICE GROUP INC	MANAGED CARE SERVICES - 05/2015	8,400.17
007002		MANAOLD CARL SERVICES - 05/2015	8,400.17 8,400.17
007610			0,400.17
007610	CONNER STRONG & BUCKELEW	UNDERWRITING MANAGER - 05/2015	920.05
007010			920.05
007611			20.05
007611	M & C INSURANCE AGENCY, INC.	RMC FEE 1ST 2015 - PRKNG AUTH CITY CAM	DN 6,900.19
007611	M & C INSURANCE AGENCY, INC.	RMC FEE 1ST 2015 - LAWNSIDE BORO	5,441.96
			12,342.15
	TOTAL PAYM	ENTS FY 2015 103	858.93
	TOTALITIA	100,	000000

TOTAL PAYMENTS ALL FUND YEARS \$103,858.93

MICHAEL MEVOLI, Chairperson

Attest:

M. JAMES MALEY, JR., Secretary

I hereby certify the availability of sufficient unencumbered funds in the proper accounts to fully pay the above claims.

Treasurer

_____ Dated:_____

17 | P a g e

		CERTIFIC			TION OF CLAIMS NICIPAL JOINT II				
Month		April							
Current	Fund Year	2015							
		l. Calc. Net	2. Monthly	3. Monthly	4. Calc. Net	5. TPA Net	6. Variance	7. Delinquent	8. Change
Policy	C	Paid Thru Last Month	Net Paid April	Recoveries April	Paid Thru	Paid Thru	To Be Reconciled	Unreconciled Variance From	This Month
Year 2015	Coverage Prop	91.483.94	•	4,851.05	April 102.851.04	April 102,851.04	0.00	0.00	0.00
2015	Liab	560.00	16,218.15		560.00			0.00	
			0.00	0.00		560.00	0.00	-	0.00
	Auto WC	1,845.32	3,704.06	0.00	5,549.38	5,549.38	0.00	0.00	0.00
		112,202.30	74,720.23	4,851.05	186,922.53 295,882.95	186,922.53 295,882.95		0.00	0.00
2014	Total	206,091.56	94,642.44				0.00		0.00
2014	Prop	298,013.47	27,479.34	4,760.25	320,732.56	320,732.56		0.00	0.00
	Liab	81,611.99	500.00	0.00	82,111.99	82,111.99	(0.00)		0.00
	Auto	38,868.33	250.00	0.00	39,118.33	39,118.33	0.00	0.00	0.00
	WC	939,330.96	57,043.16	0.00	996,374.12	996,374.12	0.00	0.00	0.00
	Total	1,357,824.75	85,272.50	4,760.25	1,438,337.00	1,438,337.00	0.00	0.00	0.00
2013	Prop	357,624.70	1,268.55	0.00	358,893.25	358,893.25	0.00	0.00	0.00
	Liab	117,444.35	2,428.20	0.00	119,872.55	119,872.55	0.00	0.00	0.00
	Auto	45,551.74	3,109.53	0.00	48,661.27	48,661.27	0.00	0.00	0.00
	WC	1,618,165.72	70,129.50	0.00	1,688,295.22	1,688,295.22	0.00	0.00	0.00
	Total	2,138,786.51	76,935.78	0.00	2,215,722.29	2,215,722.29	0.00	0.00	0.00
2012	Prop	316,255.31	0.00	0.00	316,255.31	316,255.31	0.00	0.00	0.00
	Liab	527,687.88	21,003.86	0.00	548,691.74	548,691.74	0.00	0.00	0.00
	Auto	400,934.54	4,120.63	0.00	405,055.17	405,055.17	(0.00)	(0.00)	0.00
	WC	2,457,994.21	10,885.35	0.00	2,468,879.56	2,468,879.56	(0.00)	(0.00)	0.00
	Total	3,702,871.94	36,009.84	0.00	3,738,881.78	3,738,881.78	(0.00)	(0.00)	0.00
2011	Prop	446,683.82	0.00	0.00	446,683.82	450,952.86	(4,269.04)	(4,269.04)	0.00
	Liab	1,000,857.59	13,344.75	0.00	1,014,202.34	1,009,933.30	4,269.04	4,269.04	0.00
	Auto	128,252.04	0.00	0.00	128,252.04	128,252.04	0.00	0.00	0.00
	WC	3,206,689.88	18,565.87	0.00	3,225,255.75	3,225,255.75	(0.00)	(0.00)	0.00
	Total	4,782,483.33	31,910.62	0.00	4,814,393.95	4,814,393.95	(0.00)	(0.00)	0.00
	TOTAL	12,188,058.09	324,771.18	9.611.30	12,503,217,97	12,503,217.97	(0.00)	(0.00)	0.00

PRIL							~
Item		Check Run	Voids	Refunds	Adjustments	Totals	Commer
	4/8/2015	19,668.85				19,668.85	
	4/8/2015	11,860.50				11,860.50	
	4/15/2015	33,745.67				33,745.67	
	4/15/2015	34,477.77				34,477.77	
	4/22/2015	12,111.73				12,111.73	
	4/22/2015	60,404.57				60,404.57	
	4/29/2015	27,900.82				27,900.82	
8	4/29/2015	66,362.19				66,362.19	
9	5/1/2015	58,239.08				58,239.08	
10	4/28/2015			(9,611.30)		(9,611.30)	
11						-	
12						-	
13						-	
14						-	
15						-	
16						-	
17						-	
18						-	
19						-	
20						-	
21						-	
22						-	
23						-	
24						-	
25						-	
26						-	
27						-	
28						-	
29						-	
30	-					-	
	Total	324,771.18	-	(9,611.30)	- 1	315,159.88	
	Monthly Rpt	324,771.18		(9,611.30)		315,159.88	-
	Variance	-	-	-	-	-	Difference

					INSURANCE FUND	JED.			
				110110 -11221					
2015 April									
Prop	Liab	Auto	WC	POL/EPL	MEL	EJIF	Cont	Admin	TOTAL
873,514.28	4,497,238.32	1,104,465.23	8,393,735.79	(4,150.72)	676,226.20	52,307.10	0.00	1,552,058.01	17,145,394.21
0.00	0.00	0.00	0.00	0.00	0.00	0.00	0.00	0.00	0.00
9,611.30	0.00	0.00	0.00	0.00	0.00	0.00	0.00	0.00	9,611.30
388.51	1,955.22	519.75	3,498.37	19.27	281.95	10.29	0.00	922.27	7,595.63
0.00	0.00	0.00	0.00	0.00	0.00	0.00	0.00	0.00	0.00
388.51	1,955.22	519.75	3,498.37	19.27	281.95	10.29	0.00	922.27	7,595.63
0.00	0.00	0.00	0.00	0.00	0.00	0.00	0.00	0.00	0.00
9,999.81	1,955.22	519.75	3,498.37	19.27	281.95	10.29	0.00	922.27	17,206.93
44,966.04	37,276.81	11,184.22	231,344.11	0.00	0.00	0.00	0.00	0.00	324,771.18
0.00	0.00	0.00	0.00	0.00	0.00	0.00	0.00	1,378,317.04	1,378,317.04
0.00	0.00	0.00	0.00	0.00	0.00	0.00	0.00	0.00	0.00
44,966.04	37,276.81	11,184.22	231,344.11	0.00	0.00	0.00	0.00	1,378,317.04	1,703,088.22
	4,461,916.73	1,093,800.76	8,165,890.05	(4,131.45)	676,508.15	52,317.39	0.00	174,663.24	15,459,512.92
Report Month:	April								
					Balance Differences				
Opening Balanc		Opening Balanc			\$0.00				
	nprest Transfers: Imprest Totals are equal		\$0.00						
Investment Bala	nces:	Investment Payn			\$0.00				
		Investment Adju	stment Balances	s are equal	\$0.00				
Ending Balances	6:	Ending Balance	s are equal		\$0.00				
Accural Balance	S:	Accural Balance	s are equal		\$0.00				

CAMDEN COUNTY MUNICIPAL JOIN	T INSURANCE FU	JND						
ALL FUND YEARS COMBINED								
CURRENT MONTH	April							
CURRENT FUND YEAR	2015							
	Description:	#1- NJCM	#2-Investnts	#3-Treasuries	#4-Clearing	#5-Exp.	#6-WC Claims	#7-PR GL Cla
	ID Number:	74136	571-202-535	147-097	641-007-280	641-006-594	425-9982572	425-9983546
	Maturity (Yrs)	0	0	0	0		0	
:	Purchase Yield:	0	0	0	0		0	
	TOTAL for All							
Acet	s & instruments							
Opening Cash & Investment Balance	\$17,145,394.21	\$ 58.98	\$7,815,483.22	\$ 4,023,000.53	\$ 5,305,800.31	\$ 1,500.00	\$ (2,387.16)	\$ 1,938.33
Opening Interest Accrual Balance	\$10,791.66	s -	S -	\$ 10,791.66	\$ -	\$ -	\$ -	s -
1 Interest Accrued and/or Interest Cost	\$4,791.66	\$0.00	\$0.00	\$4,791.66	\$0.00	\$0.00	\$0.00	\$0.00
2 Interest Accrued - discounted Instr.s	\$0.00	\$0.00	\$0.00	\$0.00	\$0.00	\$0.00	\$0.00	\$0.00
3 (Amortization and/or Interest Cost)	\$0.00	\$0.00	\$0.00	\$0.00	\$0.00	\$0.00	\$0.00	\$0.00
4 Accretion	\$0.00	\$0.00	\$0.00	\$0.00	\$0.00	\$0.00	\$0.00	\$0.00
5 Interest Paid - Cash Instr.s	(\$184.39)	\$0.00	(\$184.39)	\$0.00	\$0.00	\$0.00	\$0.00	\$0.00
6 Interest Paid - Term Instr.s	\$10,000.00	\$0.00	\$0.00	\$10,000.00	\$0.00	\$0.00	\$0.00	\$0.00
7 Unrealized Gain (Loss)	(\$2,220.00)	\$0.00	\$0.00	(\$2,220.00)	\$0.00	\$0.00	\$0.00	\$0.00
8 Net Investment Income	\$2,387.27	\$0.00	(\$184.39)	\$2,571.66	\$0.00	\$0.00	\$0.00	\$0.00
9 Deposits - Purchases	\$1,722,699.52	\$0.00	\$10,000.00	\$0.00	\$9,611.30	\$1,378,317.04	\$231,344.11	\$93,427.07
10 (Withdrawals - Sales)	(\$3,416,176.44)	\$0.00	\$0.00	(\$10,000.00)	(\$1,703,088.22)	(\$1,378,317.04)	(\$231,344.11)	(\$93,427.07
Ending Cash & Investment Balance	\$15,459,512.90	\$58.98	\$7,825,298.83	\$4,020,780.53	\$3,612,323.39	\$1,500.00	(\$2,387.16)	\$1,938.33
Ending Interest Accrual Balance	\$5,583.32	\$0.00	\$0.00	\$5,583.32	\$0.00	\$0.00	\$0.00	\$0.00
Plus Outstanding Checks	\$1,507,393.41	\$0.00	\$0.00	\$0.00	\$58,239.08	\$1,252,095.77	\$168,267.49	\$28,791.07
(Less Deposits in Transit)	(\$58,239.08)	\$0.00	\$0.00	\$0.00	\$0.00	\$0.00	(\$58,239.08)	\$0.00
Balance per Bank	\$16,908,667.23	\$58.98	\$7,825,298.83	\$4,020,780.53	\$3,670,562.47	\$1,253,595.77	\$107,641.25	\$30,729.40

	ACCOUNT NO. 65-P139-01-0	INSURA	I COUNTY MUNICIPAL INCE FUND "MENT MANAGEMENT	JOINT			
PAR VALUE/ NO. SHARES	CUSIP/ DESCRIPTION	TOTAL ACCRUED INTEREST	MARKET VALUE ACQUISITION COST	UNREALIZED GAIN/LOSS	MARKET PRICE CURRENT BOOK	<pre>% OF PORTFOLIO</pre>	PURCHASE YIELD
CASH &	EQUIVALENTS						
CASH							
0	INCOME CASH	.00	.00	.00	.000		
0	PRINCIPAL CASH	.00	.00	.00	.000		
	TOTAL CASH	.00	.00	.00	.00	.00	0.0
	TOTAL CASH & EQUIVALENTS	.00	.00	.00	.00	.00	0.0
DEBT OF	BLIGATIONS						
3 - 6	5 MONTHS						
2,000,000	3136FP-DY-0 FED NATL MTG ASSN 1.875% 09/09/2015 DTD 09/09/10 CALLABLE 03/09/2011	5,416.66	2,012,480.00 1,995,000.00	17,480.00	100.624 1,999,580.00	50.05	1.9
	TOTAL 3 - 6 MONTHS	5,416.66	2,012,480.00 1,995,000.00	17,480.00	1,999,580.00	50.05	1.9
1 - 2	2 YEARS						
2,000,000	3134G4-SZ-2 FHLMC 1% 04/28/2017 DTD 01/28/2014 CALLABLE 01/28/2016	166.66	2,008,300.00 2,000,000.00	8,300.00	100.415 2,000,000.00	49.95	1.0
	TOTAL 1 - 2 YEARS	166.66	2,008,300.00 2,000,000.00	8,300.00	2,000,000.00	49.95	1.0
	TOTAL DEBT OBLIGATIONS	5,583.32	4,020,780.00 3,995,000.00	25,780.00	3,999,580.00	100.00	1.4

PAGE 4

PORTFOLIO APPRAISAL AS OF 04/30/15

22 | P a g e

POP	RTFO	DLIO	APPRAISAL
AS	OF	04/3	30/15

PAGE	

INVESTMENT MANAGEMENT	ACCOUNT NO. 65-P139-01-0	CAMDEN COUNTY MUNICIPAL JOINT INSURANCE FUND INVESTMENT MANAGEMENT
-----------------------	--------------------------	--

PAR VALUE/	CUSIP/	TOTAL ACCRUED	MARKET VALUE	UNREALIZED	MARKET PRICE	% OF	PURCHASE
NO. SHARES	DESCRIPTION	INTEREST	ACQUISITION COST	GAIN/LOSS	CURRENT BOOK	PORTFOLIO	YIELD
	NET ASSETS	5,583.32	4,020,780.00 3,995,000.00	25,780.00	3,999,580.00	100.00	1.4

TOTAL SECURITIES CURRENTLY HELD

4,026,363.32



CAMDEN COUNTY MUNICIPAL JOINT INSURANCE FUND SAFETY DIRECTOR'S REPORT

TO: Municipal Fund Commissioners

FROM: J. A. Montgomery Risk Control, JIF Safety Director

DATE: May 05, 2015

Service Team:

Joanne Hall, Safety Director <u>ihall@jamontgomery.com</u> Office: 732-736-5286 Cell: 908-278-2792

John Saville, Sr. Consultant jsaville@jamontgomery.com Office: 732-736-5009 Cell: 609-330-4092 Melissa Wade, Sr. Administrative Assistant <u>mwade@jamontgomery.com</u> Office: 856-552-6850 Fax: 856-552-6851

Tim Sheehan, Asst. Public Sector Director <u>tsheehan@jamontgomery.com</u> Office: 856-552-6862 Cell: 609-352-6378

Mailing Address: 40 Lake Center Executive Park, 401 Route 73 North P. O. Box 177, Marlton, New Jersey 08053 Toll Free: 877-398-3046

APRIL 2015 ACTIVITIES

LOSS CONTROL SERVICES

- Borough of Barrington Conducted a Loss Control Survey on April 23
- Borough of Brooklawn Conducted a Loss Control Survey on April 15
- Camden City Parking Authority Conducted a Loss Control Survey on April 7
- Borough of Collingswood Conducted a Loss Control Survey on April 28
- Township of Haddon Conducted a Loss Control Survey on April 14
- Borough of Lawnside Conducted a Police Loss Control Survey on April 22

JIF MEETINGS ATTENDED

- Camden JIF Claims Meeting April 24
- Camden JIF Fund Commissioner Meeting April 27
- Police Chief Ad-hoc Meeting April 10

UPCOMING JIF MEETINGS

- Camden JIF MEL Leadership Training Three Day Course May 6 & 20 & June 3
- Camden JIF Executive Safety Committee Meeting May 21

SAFETY DIRECTOR'S BULLETINS & SAFETY ANNOUNCEMENTS

- Crossing Guard Train the Trainer– April 2
- RTK Information for First Responders- April 20
- MEL Leadership Training Notice and Registration April 14
- New Online Training Program Playground Safety for DPW / Rec Maintenance Staff April 22
- Comprehensive Playground Inspection Program April 29

MEL VIDEO LIBRARY

The following members utilized the MEL Video Library in April.

<u>Members</u>	No. of Videos
Berlin Borough	4
Brooklawn Borough	2
Haddonfield Borough	4

The new MEL Video Catalog is now available on line. Please visit <u>www.njmel.org</u> or email the video library at <u>melvideolibrary@jamontgomery.com</u>. The new MEL Video Library phone number is *856-552-4900*.

MSI TRAINING PROGRAMS

A Summer Camp announcement is attached which outlines online courses to aid in counselor training. Please note the start date of April 1st.

Listed below are upcoming MSI training programs scheduled for May, June & July 2015. *Enrollment is required for all MSI classes.* MSI classes are subject to cancellation or rescheduling at any time. *Members are reminded to log on to the <u>www.njmel.org</u> website, then click on the MSI logo to access the Learning Management System where you can enroll your employees and verify classes. <u>Enrolling your staff ensures you will be notified</u> of any schedule changes.*

If you need assistance using the MSI Learning Management System, please call the MSI helpline at 866-661-5120.

Please look for 2015 classes to be posted in the Learning Management System by mid-December. You will be able to register at that time.

Decen	INCI.	TOU WIII DE ADIE IO TEGISIET A		1	
Date	Terr.	Location	Торіс	Time	
5/1/15	5	Borough of Medford Lakes #1	Heavy Equipment Safety	8:30 - 11:30 am	
5/4/15	5	Township of Voorhees #3	Fire Safety	1:00 - 2:00 pm	
5/4/15	5	Township of Voorhees #3	Fire Extinguisher	2:00 - 3:00 pm	
5/5/15	5	Township of Florence	Playground Safety Inspections	8:30 - 10:30 am	
5/5/15	5	Township of Florence	Shop & Tool Safety	10:45 - 11:45 am	
5/6/15	5	City of Burlington #2	HazCom w/GHS	8:00 - 9:30 am	
5/6/15	5	City of Burlington #2	Confined Space Awareness	9:45 - 10:45 am	
	_			8:30 - 2:00 pm w/lunch	
5/6/15	5	Township of Moorestown #1	Forklift-Certification	brk	
5/6/15	5	Logan Twp. MUA #1	Forklift-Certification	8:30 - 2:00 pm w/lunch brk	
5/7/15	5	Borough of Clementon	Confined Space Awareness	8:00 - 9:00 am	
5/7/15	5	Borough of Clementon	Shop & Tool Safety	9:15 - 10:15 am	
5/8/15	5	Franklin Township #2 (Gloucester)	Sanitation / Recycling Safety	9:00 - 11:00 am	
5/11/15	5	Borough of Magnolia	Fall Protection Awareness	10:00 - 12:00 pm	
0/11/10	Ŭ	Beredgil et magnena		8:30 - 2:30 pm w/lunch	
5/12/15	5	Township of Westampton #3	Fast Track to Safety	brk	
	_			11:00 - 2:30 pm	
5/13/15	5	Borough of Pitman	СМУО	w/lunch brk 8:30 - 2:00 pm w/lunch	
5/13/15	5	Township of Moorestown #1	Forklift-Certification	brk	
5/15/15	5	Borough of Collingwood	Flagger / Work Zone Safety	8:00 - 12:00 pm	
5/19/15	5	Township of Waterford	PPE	8:00 - 10:00 am	
5/19/15	5	Township of Waterford	Fire Extinguisher	10:15 - 11:15 am	
5/19/15	5	Township of Waterford	Respiratory Protection	11:30 - 12:30 pm	
5/21/15	5	Township of Cherry Hill #6	Employee Conduct & Violence Prevention	8:00 - 9:30 am	
5/21/15	5	Township of Cherry Hill #6	Toolbox Talks Essentials	9:45 - 11:15 am	
5/21/15	5	Township of Cherry Hill #6	Hazard ID: Making Your Observation Count	12:00 - 2:00 pm	
5/21/15	5	Borough of Pitman (Police)	CEVO-Police	9:00 - 1:00 pm	
5/21/15	5	Borough of Pitman (Police)	Fire Extinguisher	1:30 - 2:30 pm	
5/22/15	5	Township of Evesham #4	Playground Safety Inspections	8:30 - 10:30 am	
5/22/15	5	Township of Evesham #4	Hearing Conservation	10:45 - 11:45 am	
5/27/15	5	Township of Moorestown #2	Jetter / Vacuum Safety	8:30 - 10:30 am	
5/29/15	5	Borough of Collingwood	Driving Safety Awareness	8:00 - 9:30 am	
5/29/15	5	Borough of Collingwood	Back Safety / Material Handling	9:45 - 10:45 am	
0/20/10		Township of Westampton #1 (Fire	Daoit Galoty / Matorial Hallaning		
6/2/15	5	Dept.)	LOTO-Evening	7:30 - 9:30 pm	
6/2/15	5	Deptford Twp. MUA	Flagger / Work Zone Safety	8:30 - 12:30 pm	
6/5/15	5	Borough of Medford Lakes #1	Landscape Safety	8:00 - 11:00 am	
6/5/15	5	Borough of Medford Lakes #1	Shop & Tool Safey	11:15 - 12:15 pm	
6/9/15	5	Deptford Twp. MUA	Fire Safety	8:30 - 9:30 am	
6/9/15	5	Deptford Twp. MUA	Fire Extinguisher	9:45 - 10:45 am	
6/9/15	5	Deptford Twp. MUA	Respiratory Protection	11:00 -12:00 pm	
6/10/15	5	Borough of Pitman	Hearing Conservation	9:30 - 10:30 am	
0/10/15	_			11:00 - 2:30 pm	
6/10/15	5	Borough of Pitman	Heavy Equipment Safety	w/lunch brk	
6/11/15	5	Township of Cherry Hill #6	Fall Protection Awareness	8:00 - 10:00 am	
6/11/15	5	Township of Cherry Hill #6	Fire Safety	10:15 - 11:15 am	
6/12/15	5	Franklin Township #2 (Gloucester)	Playground Safety Inspections	9:00 - 11:00 am	
6/12/15	5	Franklin Township #2 (Gloucester)	Shop & Tool Safety	11:15 - 12:15 pm	
6/15/15	5	Township of Delran	Landscape Safety	8:00 - 11:00 am	
6/23/15	5	Township of Winslow	СМУО	8:00 - 12:00 pm	
6/26/15	5	Township of Evesham #4	CDL-Drivers Safety Regulations	8:30 - 10:30 am	
6/26/15	5	Township of Evesham #4	Driving Safety Awareness	10:45 - 12:15 pm	
6/29/15	5	Cherry Hill Twp. BOE #2	HazCom w/GHS	8:00 - 9:30 am	

Date	Terr.	Location	Торіс	Time
6/29/15	5	Cherry Hill Twp. BOE #2	Asbestos, Lead & Silica Health Overview	9:45 - 10:45 am
6/29/15	5	Cherry Hill Twp. BOE #2	BBP	11:00 - 12:00 pm
6/29/15	5	Cherry Hill Twp. BOE #2	Fire Extinguisher	12:30 - 1:30 pm
6/29/15	5	Cherry Hill Twp. BOE #2	Hearing Conservation	1:45 - 2:45 pm
6/30/15	5	Cherry Hill Twp. BOE #2	Landscape Safety	8:00 - 11:00 am
6/30/15	5	Cherry Hill Twp. BOE #2	LOTO	11:30 - 1:30 pm
7/7/15	5	Township of Westampton #1 (Fire Dept.)	Traffic Control for Emergency Responders- Evening	7:30 - 9:30 pm
7/8/15	5	Township of Burlington #3	Seasonal (Summer) Employee Orientation	8:00 - 12:00 pm
7/9/15	5	Township of Delran	Flagger / Work Zone Safety	8:00 - 12:00 pm
7/10/15	5	Borough of Willingboro #2	Hoists, Cranes & Rigging Safety	8:30 - 10:30 am
7/10/15	5	Borough of Willingboro #2	Hearing Conservation	10:45 - 11:45 am
7/15/15	5	Borough of Pitman	Ladder Safety / Walking Working Surfaces	12:30 - 2:30 pm
7/17/15	5	Borough of Medford Lakes #1	CDL-Supervisors Reasonable Suspicion	8:30 - 10:30 am
7/23/15	5	Township of Cherry Hill #6	Excavation/Trenching/Shoring	8:00 - 12:00 pm
7/29/15	5	Township of Southampton	Driving Safety Awareness	12:30 - 2:00 pm

			1
CEU's for Certified Publics Works Mana MSI Course	CEU's/Cat.	MSI Course	CDI La Cat
Accident Investigation	2 / M	Hazardous Materials A ware ness w/ HazCom & GHS	CEU's/Cat. 3 / T
Advanced Safety Leadership	2 / M 10 / M	Hazard Identification - Making Your Observations Count	1/T.M
As bestos, Lead & Silica Industrial Health Overview	1 /T,G	Hearing Conservation	1/T,G
Back Safety / Material Handling	1/T	Heavy Equipment Safety	1/G-2/T
Bloodborne Pathogens Training	1/G	Hoists, Cranes and Rigging	2/T
Bloodborne Pathogens Train- the- Traine r	1/T	Housing Authority Safety Awareness	3/T
BOE Safety Awareness	3 / T	Jetter Safety	2 / T
CDL – Supervisors Reasonable Suspicion	2 / M	Landscape Safety	2/T
CDL - Drivers' Safety Regulations	2/G	Leaf Collection Safety Awareness	2/T
Coaching the Maintenance Vehicle Operator	2 /T,M	Lockout Tagout	2 / T
Confined Space Entry – Permit Required	3.5 / T	Personal Protective Equipment (PPE)	2 / T
Confined Space Awareness	1 /T,G	Playground Safety	2 / T
Driving Safety A ware ne ss	1.5 / T	Sanitation and Recycling Safety	2 / T
Employee Conduct and Violence in the Work Place	1.5 / E	Safety Committee Best Practices	1.5/M
Excavation Trenching & Shoring	2 /T,M	SafetyCoordinator's Skills Training	3 / M,G
Fast Track to Safety	4 / T	Shop and Tool Safety	1/T
Flagger / Workzone Safety	2 /T,M	Seasonal Public Works Operations	3 / T
HazCom with Globally Harmonized System	1 /T,G	Special Events Management	2 / M
		Toolbox Talk Es sentials	1/M
CEU's for Registered Municipal Clerks			
M SI Course	CEU's/Cat.		CEU's/Cat.
As bestos, Lead & Silica Industrial Health Overview	1/P	Hazard Identification - Making your Observations Count	2 / P
Bloodborne Pathogens Training	1/P	Safety Committee Best Practices	1.5/P
Employee Conduct and Violence in the Work Place	1.5 / E	Safety Coordinator's Skills Training Special Event Management	6/P 2 /P
		special Event wara gement	27F
TCH's For Water/ Wastewater			
M SI Course	TCHe/Cat	MSI Course	TCH's/Cat.
Accident Investigation	1.5 / S	Hazardous Materials Awareness w/ HazCom & GHS	3/S
Advanced Safety Leadership	10/5	Heavy Equipment Safety	3/5
As bestos, Lead & Silica Industrial Health Overview	1/5	Housing Authority Safety Awareness	3/5
Back Safety / Material Handling	1/5	Hazard Identification - Making your Observations Count	1.5/5
Bloodborne Pathogens Training	1/5	Hearing Conservation	1/5
Bloodborne Pathogens Train- the- Trainer	2.5 / S	Hoists, Cranes and Rigging	2/5
BOE Safety Awareness	3/5	Jetter Safety	2/5
CDL – Supervisors Reasonable Suspicion	1.5 / S	Ladder Safety/Walking Working Surfaces	2 / S
CDL - Drivers' Safety Regulations	2/5	Landscape Safety	2/S
Confined Space Awareness	1 /S	Leaf Collection Safety Awareness	2/S
Confined Space Entry - Permit Required	3.5 / S	Lockout Tagout	2/5
Defensive Driving-6-Hour	5.5 / S	Shop and Tool Safety	1/S
Excavation Trenching & Shoring	4/S	Office Safety	2/S
Fall Protection Awareness	2/S	Personal Protective Equipment (PPE)	2 / S
Fast Track to Safety	5/S	Safety Committee Best Practices	1.5/S
Fire Extinguisher	1/S	Seasonal Public Works Operations	3 / S
Fire Safety	1/S	Snow Plow Safety	2/S
Flagger / Workzone Safety	2/S	Special Event Management	2/S
HazCom with Globally Harmonized System	1.5/ S	Toolbox Talk Essentials	1/S
CEIII's for Tax Collectors		CELL's for County/Municipal Finance Office	
CEU's for Tax Collectors MSI Course	CELT- C-4	CEU's for County/Municipal Finance Office	
M SI Course Employee Conduct and Violence in the Work Place	CEU's/Cat. 1.5 / E	MSI Course Employee Conduct and Violence in the Work Place	CEU's/Cat.
Employee Conduct and violence in the Work Place	1.J/E	Employee conductand violence in the Work Place	1.5/E
CELL's for Qualified Durphasing Agents			
CEU's for Qualified Purchasing Agents Employee Conduct and Violence in the Work Place	1.5 / E		
Employee Conduct and violence in the Work Place	1.3/E		
***Cate gory			
E- Ethics			
T-Technical			1
G- Governmental	1		
G- Governmental			+
S- Safety			
S-Safety P-Professional Development			
S- Safety			



New Jersey Safe Routes to School Resource Center

Crossing Guard Program



Rutgers University Crossing Guard Training and Resources Train-the-Trainer Course

Are you currently working as a Police Traffic Safety Officer supervising School Crossing Guards?

If YES, please join us for a crossing guard training program.

TRAIN-THE-TRAINER DETAILS

When: Wednesday, May 27, 2015 Time: 8:30 a.m.– 1:00 p.m. Where: Camden County College Regional Emergency Training Center 420 Woodbury Turnersville Road N Blackwood NJ 08012

About the Training:

The training will include crossing guard positioning and procedures, state and federal law and regulations, and hands-on practice to set up similar training for crossing guards in your community.

To attend or for more information, please contact Catherine Bull at 848-932-2833; catherine.bull@ejb.rutgers.edu

Registration is limited, deadline: Wednesday, May 13, 2015

for more information on Safe Routes to School visit saferoutesnj.org

This training is sponsored by NJ Department of Transportation and NJ Division of Highway Traffic Safety with funding from the Federal Highway Administration, and by the New Jersey Excess Liability Joint Insurance Fund.




Fast Track to Safety

2015 "Fast Track to Safety" Training

Scheduled Dates & Open Enrollment Available On-Line

Registration is now available to all individuals who would like to attend one of the scheduled 2015 "Fast Track to Safety" venues listed below. The MEL Safety Institute encourages you taking advantage of one of these full days of regulatory training. To attend one of the scheduled dates, log onto NJMEL.org and access the Learning Management System by clicking on the MSI Logo followed by MSI Login to enroll your employees. If assistance is needed, contact the MSI Help Line at 866-661-5120.





A message from the JIF Safety Director's Office:

April 17 marked the second anniversary of the West, Texas fertilizer facility explosion. The disaster killed 15 people – most of them first responders – and injured 200 more.

In the two years since the West disaster, communities, the U. S. Chemical Safety Board and public officials have called for stronger chemical safeguards. Through a new interactive map and report, <u>"Chemical Hazards in Your Backyard: Do Your First Responders Have the Information They Need in an Emergency?</u>," the Center for Effective Government identifies over 4,600 industrial facilities that store tons of dangerous chemicals.

New Jersey's Community and Workers' Right-to-Know regulations specifically requires users of large quantities or extremely hazardous chemicals to submit their inventories to local law enforcement and fire departments.

On the anniversary of this disaster, we suggest the following course of action: Review your agency's Right-to-Know files for the following.

- The address / occupant with the largest quantity of chemicals in your response area
- The address / occupant with the most hazardous chemical in your response area
- The hazards and safeguards when responding to that address or chemical
- The evacuation procedures (day and night) for fires or releases at those addresses

Please forward this message to your first responder agencies.



Safety Director Bulletin One in a series of safety bulletins from your Joint Insurance Fund

April 2015

Comprehensive Playground Inspection Programs

Early spring is a great time to give all playgrounds a full inspection and to review the agency's Playground Maintenance Program. A complete Playground Maintenance Program consists of visual inspections at three basic frequencies.

Annual Audit

A comprehensive risk management program for playgrounds starts with an annual audit. The audit should consist of inventorying and examining each piece of playground and ancillary equipment, the park grounds and structures, and perimeter streets. It is recommended that pictures be taken to document the number and condition of each piece of playground equipment.

Periodic (weekly to monthly) Inspections

Spring is the time to ramp-up the inspection program's frequency rate. The frequency of a playground's inspection is determined by several factors; season, how many children use it, harsh environments, neighborhood demographics, age of equipment, history of damage, and more. Owners of playground equipment should have a written policy that defines inspection frequency.

Use a checklist. A sample checklist is on the MEL website (<u>www.njmel.org</u>). A checklist offers the advantage of documenting what was inspected and found to be in satisfactory condition. Only reporting deficiencies leaves the worker who completed the report open to questions of what things were or were not inspected (months or years later). Remember the rule of documentation, "If it is not written down, it did not happen".

Daily Inspections

Workers are in the parks almost every day; cutting grass, picking up trash, or even just driving by on way to other assignments. Workers must be trained to visually check the playground equipment and grounds for obvious problems such as broken equipment, graffiti, etc. This quick check does not require paperwork, unless a deficiency is found. Workers should also be instructed to immediately correct conditions that can be fixed or report conditions as soon as possible. Playground owners should also have a written policy on how workers are to document their corrective actions or reports.

Playgrounds will of course require maintenance and repairs from time to time. Even routine maintenance activities such as replenishing mulch or dosing the gaps on S-hooks should be documented. Playground owners should have a 'paper trail' of work performed by employees. Repairs to playground equipment will also need to be documented. Repairs should be with manufacturer's parts. Hardware should be tamper-resistant.

Spring is also a good time to review your policies with employees who will be in and around playgrounds. Hold a Toolbox Talk to remind them how to record actions they took to immediately correct a deficient condition and how to report conditions that will need to be repaired by others. A Toolbox Talk is included to assist with educating employees.

This bulletin is intended for general information purposes only. It should not be construed as legal advice or legal opinion regarding any specific or factual situation. Always follow your organization's policies and procedures as presented by your manager or supervisor. For further information regarding this bulletin, contact your Safety Director at 877.398.3046.

Preparation for Right to Know Inventory & Labeling Surveys

To comply with the RTK Inventory & Labeling requirements, we have a few reminders.

Representatives from J.A. Montgomery Risk Control will soon contact you to schedule the annual chemical inventory. We visit every location where you store chemicals. To assist in conducting an efficient and complete inventory; we ask your help.

- Please look at your chemical inventory and safely discard any chemicals, paints and oils you no longer need or plan to use. If it is not there it does not have to be inventoried.
- Representatives need free access to each storage location, so please assure that cabinet doors and shelves are accessible. A neat and orderly arrangement makes this task easier and safer and assists us in completing the inventory in a timely fashion.
- Look at your MSDS/Hazardous Substance Fact Sheets. Is there a binder in each work location that contains the sheets for products used at that location? You may obtain a CD-ROM of all of the Hazardous Substance Fact Sheets online at: <u>http://nj.gov/health/eoh/rtkweb/rtkorderform.shtml</u>
- NEW: The standard requires that you maintain a Central File and our representatives will be making a spot check of your File. The Central File consists of the following records:
 - The last full survey and updates for subsequent years
 - The MSDS or Safety Data Sheet for every hazardous chemical product on site
 - The NJ Hazardous Substance Fact Sheets for materials on your inventory
 - A copy of the "Green Book" or reference to the online NJ HazMat List
- 5. This is a good time to check that there are no unlabeled containers or illegible labels. Look for secondary containers with inappropriate labels. Nothing should be stored in food containers (bottles, jugs, etc.). Discard or properly label any questionable items. Here are a few suggestions for good storage practices:
 - No corrosives stored above eye level
 - All containers set firmly on shelves with no overhang
 - Secondary containers (ex. spray bottles) properly labeled with product name and principle hazard on each
 - Flammable liquids cabinets contain only flammable liquids
 - · All tanks & bulk containers have the name & CAS# of the contents posted.

Please make an effort to address these issues before the summer inventory & labeling surveys begin

Updated: 4/15/2014



Recording / Reporting Playground Deficiencies

Toolbox Talk Lesson Plan

The conditions of our playgrounds and parks are important to the residents of our community. Let's take a moment to discuss the policies and procedures we have in place.

Our playgrounds are inspected **[INSERT FREQUENCY]** by **[INSERT DEPARTMENT OR NAME OF INDIVIDUAL]**. But we are in or driving past playgrounds and parks almost every day. We can have a bigger impact on the appearance of our parks and playgrounds than any one else. I want to review this department's policies if you see problems in our parks. This includes:

- Damaged playground equipment
- Broken glass
- Graffiti
- [ARE THEIR LOCAL CONCERNS?]

If you are in a park, cutting grass or collecting trash, etc., and see a condition that you can correct such as:

- Mulch around playground equipment that has been significantly kicked out such as under swings
- Broken glass
- · Swings over the top of the swing set
- · A loose or broken component that can be quickly fixed, tightened, etc.

Our policy is to take care of it right then and record it [HOW - write it down where, call it in to who, etc.]. If you take 5 minutes to rake mulch back under the swings or sweep up broken glass, which is better than leaving it and having a child injured. The department wants you to take that 5 minutes, but we need to document it.

If you see a condition that will require lengthy repairs, or will need to order parts, such as:

- Broken railings
- Damaged tables

A condition that can be expected to cause injury to a child should be called in immediately to *[WHO]*. If the condition is severe enough stay there until we can make it safe. If it is not an imminent hazard, and you have a cone or CAUTION tape, we would expect you to secure the scene as best you can.

If you see conditions such as:

- Arson
- Intentional damage
- Significant graffiti
- · Any other criminal activity

Call [WHO - department and / or the police on their non-emergency number].

Do you have any

This lesson plan is intended for general information purposes. It should not be construed as legal advice or legal opinion regarding any specific or factual situation. Always follow your organization's policies and procedures as presented by your manager or supervisor. For further information regarding this bulletin, contact your Safety Director at 877.398.3046.



New Online Camp Counselor Training Programs *Available April 1st




They'reReady for Camp! Are You?

Starting **April 1**st, the MEL Safety Institute is pleased to provide a new suite of online training programs for camp counselors.

- Child Sexual Abuse Prevention at Camp This course will teach counselors how to identify red flags warning signs of abuse and methods to protect campers from peer-to-peer and adultto-child sexual abuse.
- Bullying Prevention at Camp This course will teach counselors what bullying is, what the consequences could be, and how to identify, stop and prevent bullying.
- Playground Safety for Camp Counselors This course will teach counselors how most playground injuries happen and the strategies you can use to prevent them from occurring.
- Trip and Transportation Safety This training will help you plan and prepare for off site adventures to make them memorable, safe and fun.
- Aquatic Safety for Counselors This training will teach non-lifeguard camp staff how to protect campers in the pool and natural bodies of water.
- The Professional Lifeguard Pools This training helps guards understand their responsibilities and the practical application of their skills on the pool deck.

Camp counselors can complete the courses individually or as a group.

QUESTIONS? Contact the MSI Help Line (866) 661-5120



Before you start even one activity, make the following online courses part of your counselor training:

- Child Sexual Abuse Prevention at Camp
- Bullying Prevention at Camp
- Playground Safety for Camp Counselors
- Trip and Transportation Safety
- Aquatic Safety for Counselors
- The Professional Lifeguard Pools


Visit The MEL Safety Institute.

Questions? Contact the MSI Help Line (866) 661-5120. The MSI Safety Institute can be accessed anytime by going to www.nimel.org. Look for our logo.

- s Online Training C
- How to Access Online Training Courses:
 1. Go to NJMEL org and click on the MSI logo at the top of the page.
 2. Click on "MSI Login"
 3. If you have taken MSI classes in the past, enter your username and password.
 If you do not know your username/password, check with your Training Administrator or call the MSI Helpline listed below. If you are new, click "I am a new user."
 Complete the fields and you'll receive a confirmation email with your username
 and password.
 4. Once logged in, click on "MSI On-Line Training Courses."
- Choose the course you would like to complete Click enroll

- Click enroll Choose "Click Here" to go to your authorized course list. Click the program name to launch the course. Click Start to begin. LUpon completion of the course and questions you will navigate to the "Stude Center" tab to print your Certificate of Completion. Learning Transcripts are automatically updated in the MSI Learning Management System.





Before they climb, swing, slide, dig or bounce, make sure it's safe!

National Playground Safety Week April 20-24, 2015

The MEL Safety Institutes' featured course is Playground Safety for DPW / Recreation Maintenance Staff

If you have playgrounds, you know injuries occur often. In fact, each year over 200,000 injuries occur.* Let's do all we can to prevent injuries and promote safety. This course teaches how most playground injuries happen and covers the strategies to prevent them.

Visit The MEL Safety Institute.

Questions? Contact the MSI Help Line (866) 661-5120. The MSI Safety Institute can be accessed anytime by going to <u>www.njmel.org</u>. Look for our logo.



How to Access Training Courses:

- 1. Go to NJMEL.org and click on the MSI logo at the top of the page
- 2. Click on "MSI Login"
- 3. If you have taken MSI classes in the past, enter your username and password. If you do not know your username/password, check with your Training Administrator or call the MSI Helpline listed below. If you are new, click "I am a new user." Complete the fields and you'll receive a confirmation email with your username and password.
- 4. Once logged in, click on "MSI On-Line Training Courses."

- 5. Choose the course you would like to complete
- 6. Click enroll
- 7. Choose "Click Here" to go to your authorized course list.
- 8. Click the program name to launch the course.
- 9. Click Start to begin.
- 10.Upon completion of the course and questions you will navigate to the "Student Center" tab to print your Certificate of Completion. Learning Transcripts are automatically updated in the MSI Learning Management System.

CAMDEN COUNTY MUNICIPAL JOINT INSURANCE FUND Certificate Of Insurance Monthly Report

From 3/24/2015 To 4/22/2015

Holder (H) / Insured Name (I)	Holder / Insured Address	Holder Code	Description of Operations	lssue Date	Coverage
CAMDEN JIF					
H- Township of Berlin I- Township of Berlin	135 Route 73 South West Berlin, NJ 08091 135 Route 73 South West Berlin, NJ 08091	6615	Evidence of insurance as respects to Statutory Bond coverage Diane Zoppel, Tax Collector/Utilities Collector, Effective 1/1/14		5 BOND
H- Bowman & Company LLP I- Township of Berlin	601 White Horse Road Voorhees, NJ 08043 135 Route 73 South West Berlin, NJ 08091	17603	Evidence of Insurance. Crime Policy Coverage # CAM140602 effec. Date 1/1/2014 end date 1/1/2015 Coverage \$50,000 Cr Policy Coverage # MEL01480187 effec. Date 1/1/2014 End D 1/1/2015 Coverage \$950,000 EXCESS OF \$50,000	ime	ALL

Total # of Holders = 2

consolidated services group, inc				
	CSG E	BILL REVIEW SERVICE	S	
	MC M-	CAMDEN JIF	L	
2015	VVC Me	dical Savings By Mont	n	
Reviewed Date	Provider Billed Amt	CSG Repriced Amt	Savings	% of Savings
January 2015	\$88,349.32	\$50,999.65	\$37,349.67	42.27%
February 2015	\$145,725.32	\$70,810.29		51.41%
March 2015	\$127,128.41	\$70, <mark>1</mark> 11.93		44.85%
April 2015	\$201,720.24	\$99,564.04	\$102,156.20	50.64%
TOTAL 2015	\$562,923.29	\$291,485.91	\$271,437.38	48.22%
Monthly PPO Statistics			YTD PPO Statistics	
Bills	207		Bills	631
PPO Bills	178		PPO Bills	558
PPO Penetration	85.99%		PPO Penetration	88.43%
1101 cilculutori	00.0070		1101 chedudion	00.4070
2014				
Reviewed Date	Provider Billed Amt	CSG Repriced Amt	<u>Savings</u>	<u>% of Savings</u>
January 2014	\$313,842.58	\$173,763.93	\$140,078.65	44.63%
February 2014	\$301,354.89	\$147,300.87	\$154,054.02	51.12%
March 2014	\$139,693.09	\$64,352.28	\$75,340.81	53.93%
April 2014	\$120,314.37	\$48,082.20	\$72,232.17	60.04%
May 2014	\$109,283.49	\$57,751.38	\$51,532.11	47.15%
June 2014	\$199,135.95	\$95, 1 96.60	\$103,939.35	52.20%
July 2014	\$312,060.73	\$186,927.88	\$125,132.85	40.10%
August 2014	\$192,252.10	\$91,488.91	\$100,763.19	52.41%
September 2014	\$149,688.45	\$59,651.92	\$90,036.53	60.15%
October 2014	\$152,830.16	\$75,652.28	\$77,177.88	50.50%
November 2014	\$310,656.66	\$185,287.47	\$125,369.19	40.36%
December 2014	\$161,497.63	\$105,348.39	\$56,149.24	34.77%
TOTAL 2014	\$2,462,610.10	\$1,290,804.11	\$1,171,805.99	47.58%
		+.,,	+.,,	

<u>2013</u>				
Reviewed Date	Provider Billed Amt	CSG Repriced Amt	Savings	% of Savings
January 2013	\$247,161.80	\$87,881.50	\$159,280.30	64.44%
February 2013	\$336,963.34	\$141,472.27	\$195,491.07	58.02%
March 2013	\$359,916.37	\$160,352.23	\$199,564.14	55.45%
April 2013	\$193,138.43	\$79,885.35	\$113,253.08	58.64%
May 2013	\$133,654.01	\$63,389.76	\$70,264.25	52.57%
June 2013	\$154,142.01	\$70,085.37	\$84,056.64	54.53%
July 2013	\$105,088.56	\$57,841.33	\$47,247.23	44.96%
August 2013	\$139,677.91	\$60,875.44	\$78,802.47	56.42%
September 2013	\$159,485.68	\$85,034.32	\$74,451.36	46.68%
October 2013	\$202,981.17	\$88,948.90	\$114,032.27	56.18%
November 2013	\$198,027.91	\$88,352.28	\$109,675.63	55.38%
December 2013	\$120,397.50	\$62,236.41	\$58,161.09	48.31%
TOTAL 2013	\$2,350,634.69	\$1,046,355.16	\$1,304,279.53	55.49%
2012				
Reviewed Date	Provider Billed Amt	CSG Repriced Amt	<u>Savings</u>	<u>% of Savings</u>
January 2012	\$327,432.29	\$123,601.52	\$203,830.77	62.25%
February 2012	\$321,490.83	\$102,427.74	\$219,063.09	68.14%
March 2012	\$463,116.94	\$258,351.85	\$204,765.09	44.21%
April 2012	\$495,580.87	\$252,390.87	\$243,190.00	49.07%
May 2012	\$367,200.13	\$144,996.75	\$222,203.38	60.51%
June 2012	\$166,311.10	\$72,784.56	\$93,526.54	56.24%
July 2012	\$152,688.61	\$69,169.12	\$83,519.49	54.70%
August 2012	\$255,865.17	\$128,069.44	\$127,795.73	49.95%
September 2012	\$157,038.27	\$89,055.18	\$67,983.09	43.29%
October 2012	\$251,986.43	\$117,081.04	\$134,905.39	53.54%
November 2012	\$209,957.68	\$80,016.77	\$129,940.91	61.89%
December 2012	\$323,520.62	\$113,296.64	\$210,223.98	64.98%
TOTAL 2012	\$3,492,188.94	\$1,551,241.48	\$ 1,940,947.46	55.58%

APPENDIX I – MINUTES

April 27, 2015 Meeting

CAMDEN COUNTY MUNICIPAL JOINT INSURANCE FUND OPEN MINUTES MEETING – APRIL 27, 2015 CHERRY HILL FIRE DISTRICT 5:15 PM

Meeting of Executive Committee called to order by Michael Mevoli, Chairman. Open Public Meetings notice read into record.

PLEDGE OF ALLEGIANCE MOMENT OF SILENCE OBSERVED

ROLL CALL OF EXECUTIVE COMMITTEE:

Michael Mevoli, Chairman	Borough of Brooklawn	Present
M. James Maley, Secretary	Borough of Collingswood	Present
Richard Michielli	Borough of Magnolia	Present
Louis DiAngelo	Borough of Bellmawr	Present
Terry Shannon	Borough of Barrington	Present
M. Joseph Wolk	Borough of Mount Ephraim	Present
Neal Rochford	Borough of Haddonfield	Present

EXECUTIVE COMMITTEE ALTERNATES:

Jack Lipsett	Gloucester City	Present
Joseph Gallagher	Winslow Township	Present

APPOINTED OFFICIALS PRESENT:

Executive Director/Administrator	PERMA, Risk Management Services Bradford Stokes, Karen A. Read
Attorney	Brown & Connery Joseph Nardi, Esquire
Claims Service	CompServices Denise Hall, Cheryl Little
Safety Director	J.A. Montgomery Risk Control John Saville
Treasurer	
Managed Care	Consolidated Services Group Jennifer Goldstein
Underwriting Manager	Conner Strong & Buckelew

FUND COMMISSIONERS PRESENT:

Millard Wilkinson, Berlin Boro David Taraschi, Audubon Jack Flynn, Gibbsboro Ken Cheeseman, Laurel Springs Lawrence Spellman, Voorhees Township John Foley, Cherry Hill Fire Department

RISK MANAGEMENT CONSULTANTS PRESENT:

Mark von der Tann	Edgewood Associates
Michael Avalone	Conner Strong & Buckelew
Ray Corry	Leonard O'Neill Insurance Group
Duane Myers	M&C Insurance Agency, Inc.
Rick Bean	Henry D. Bean & Sons Insurance
Peter DiGiambattista	Associated Business Partners
Walt Eife	Waypoint Insurance

WELCOME: John Foley welcomed everyone to the Cherry Hill Fire District

APPROVAL OF MINUTES: OPEN & CLOSED SESSION OF MARCH 23, 2015.

MOTION TO APPROVE THE OPEN & CLOSED MINUTES OF MARCH 23, 2015:

Motion:	Con
Second:	Con
Vote:	Una

Commissioner Wolk Commissioner Lipsett Unanimous

CORRESPONDENCE:

NONE

PROPERTY APPRAISAL RFQ – Executive Director said the Camden and the Central Jersey Joint Insurance Funds have authorized the release of an RFQ for property appraisals at their respective March meetings. The RFQ has been released and is due back to the Fund office the second week of May. A report will be made at the May meetings. Executive Director said it will be beneficial to us by combining the RFQ with the Central JIF, although they have more properties than the Camden JIF, it will save us a few thousand dollars. Executive Director said a full report will be presented at the next meeting.

TREASURER RFQ: The Fund Office has advertised an RFQ for the position of Treasurer. Responses were due back on April 22^{nd} . A report will be presented at the meeting.

Executive Director said the Fund did receive one proposal from Elizabeth Pigliacelli from Mickelton NJ and the proposal was forwarded to the Fund Commissioners last Friday. Executive Director said Ms. Pigliacelli is well qualified and is recommended for the position. Chairman Mevoli said she is more than willing to go up to the PERMA offices to meet with the Finance folks, as well as Denise Hall from AmeriHealth and former Treasurer Richard Schwab for a smooth transition.

Executive Director said the RFQ is for the remainder of 2015 and all of 2016. The proposal from Ms. Pigliacelli was at \$20,000 per year where the former treasurer received \$24,000 per year. In response to Commissioner Shannon, Executive Director said the fee would be prorated for 2015. Chairman Mevoli said he would like to add a six month review to make sure everything is in place and if that is the case we can renew the contract for 2016. In response to Commissioner Wolk, Executive Director said we only received on response. In response to Chairman Mevoli, Executive Director said we can have an audit completed before the change in treasurers takes place. Executive Director said will solicit a few quotes and bring it before the Board next month.

MOTION TO APPOINT ELIZABETH PIGLICELLI AS TREASURER WITH THE FEE OF \$20,000 PRORATED FOR 2015 WITH A SIX MONTH REVIEW

Motion:	Commissioner Wolk
Second:	Commissioner Lipsett
Vote:	8 Ayes, 0 Nays

ELECTED OFFICIALS TRAINING: As in the past, the MEL will reduce each member's 2015 liability claims premium by \$250 for each municipal elected official and member's CEO (i.e. municipal manager/administrator). The maximum credit is 25% of the member's liability claims fund. The Fund has been scheduling sessions through Mr. Nardi's office. Attorney Nardi said there does not look like there is a need for any additional training sessions with the online training available. Executive Director said if we find any town does have a need we can entertain another session.

The MEL is making available on an on-line training program for elected officials to earn the training credit. On line instructions are included on page 13 of the agenda packet.

2015 PRIMA CONFERENCE: Executive Director said in the past the JIF has authorized the attendance of Board members at the annual risk management conference for the purpose of attending seminars. The next PRIMA conference will take place in Houston from June 7-10. Please advise the Fund office if you are interested in attending.

2015 FINANCIAL DISCLOSURE FORMS – Executive Director said last year, the Division of Local Government Services introduced a new online program for financial disclosure filings. Perma has provided all Fund Commissioners with the PIN they need to complete their Financial Disclosure filing for the Camden JIF. The email included a link to the instructions and the webpage to file your disclosure. The filing deadline is April 30th. Enclosed on page 14 of the agenda packet was the Local Finance Notice from DCA. Executive Director said the State did issue fines for anyone that did not complete their Financial Disclosure last year. We did not have anyone in this Fund receive a fine last year.

LEAGUE MAGAZINE – Executive Director said enclosed on Page 17 of the agenda packet is the second of a series of MEL advertisements to appear in the League magazine. Each advertisement in the "Power of Collaboration" series will be different and will highlight activities of the MEL and JIFs as well as people who have rendered significant service.

DUE DILIGENCE REPORTS – Included in the agenda were due diligence reports as follows: the Financial Fast Track, Pure Loss Ratio Report, Claims Analysis by Fund Year,

Claims Activity Report, Lost Time Frequency Report, Interest Rate Summary Comparison Report, and Regulatory Compliance Report.

Executive Director reviewed the most recent Financial Fast Track as February 28, 2015 showing a \$5.5 million dollar surplus which is up over \$300,000 from the prior month. Executive Director we have a new line on the report called Total Cash which this is cash that the Fund has on hand in the amount of \$17.5 million dollars. This figure includes case reserves and IBRN. Executive Director also reviewed the Expected Loss Ratio Analysis and said where the actuary projected us at 5.67% we currently stand at 8.61% indicating property losses we suffered are driving this number. Lost Time Accident Frequency has taken a hit from last month and we are currently at 3.20 which better than a few months ago.

Executive Director said last month the Board approved Firefighter Training for Risk Management, Our first session was held at Berlin Township with 25 in attendance. Chief Hummel reported it was a very lively and animate group with a lot of question around workers' comp and responding in personal vehicles. This is an area we have not really hit in the past with regard to fire companies and there will be five more sessions scheduled throughout our area.

Executive Director's Report Made Part of Minutes.

TREASURER:

TOTAL	\$1,378,317.04
TOTAL 2015	\$1,326,817.04
TOTAL 2014	\$51,500.00

Approving Payment of Resolution 15-15 April 2015 Vouchers

Confirmation of March 2015 Claims Payments/Certification of Claims Transfers:

2011	26,083.71
2012	190,745.20
2013	25,005.06
2014	97,713.59
2015	154,606.35
TOTAL	494,153.91

MOTION TO APPROVE RESOLUTION 15-15 VOUCHER PAYMENTS FOR APRIL 2015:

Motion:	Commissioner Lipsett
Second:	Commissioner DiAngelo
Roll Call Vote:	9 Ayes - 0 Nays

MOTION TO RATIFY & APPROVE CERTIFICATION OF CLAIMS/CONFIRMATION OF CLAIM PAYMENTS FOR THE MONTH OF MARCH 2015 AS PRESENTED AND APPROVE THE TREASURER'S REPORT:

Motion:	Commissioner Maley
Second:	Commissioner Wolk
Vote:	Unanimous

Treasurer's Report Made Part of Minutes.

ATTORNEY: Attorney Nardi said he attended the annual MEL MRHIF Seminar that was held on April 17th and there were a number of topics that they covered which are important to us particularly Cyber Liability which was presented by Mark Pfeiffer and Paul Miola. Attorney Nardi said a lot of times we are not fully aware of everything involved with the coverage until you need to use the coverage. One important factor that was stressed was loss prevention. Mr. Nardi recommended everyone to go on the MEL website and view the presentation online and to have their staff available to view the information, particularly IT personnel. Mr. Nardi said there was also a very good presentation as always by Bill Kearns on Conflicts and Local Government Officials Ethics Act. Lastly, there was information regarding the Cadillac Tax under the Affordable Care Act that goes in effect in 2018 and reporting requirement go in effect this year for employers.

Commissioner DiAngelo said the Cyber Liability presentation was very informative and would be very beneficial to your IT staff because when this happens it too late to try and find out what to do. The presentation gives you helpful hints on where to go and what to do right away.

SAFETY DIRECTOR:

Safety Director reviewed the monthly reports. Mr. Saville said a list of MSI training is included in the report with Fast Track Training. Mr. Saville the Camden JIF had their first Police Ad Hoc Committee on March 27th at the Conner Strong & Buckelew offices which went very well and we are looking forward to the next session. Invitations will be sent to everyone for the next session. Chairman Mevoli requested a list of the Chiefs that attended the first training.

Monthly Activity Report/Agenda Made Part of Minutes.

UNDERWRITING MANAGER:

Chairman Mevoli said the Underwriting Manager and the Certificate Report was enclosed on pages 43 -45 for the period 2/19/15 to 3/23/15 was included in the agenda listing 12 certificates.

List of Certificates Made Part of Minutes.

MANAGED CARE: Managed Care Provider Jennifer Goldstein reviewed the reports for March 2015, with a savings of 44.65% for the month and a total of 46.87% for the year. Ms. Goldstein reviewed the 1st Quarter 2015 Workers' Comp Injury Snapshot.

Monthly Activity Report Part of Minutes.

CLAIMS ADMINISTRATOR: Claims Administrator said their report was for closed session.

RESOLUTION - EXECUTIVE SESSION FOR CERTAIN SPECIFIED PURPOSES: PERSONNEL - SAFETY & PROPERTY OF PUBLIC LITIGATION:

Motion: Second: Vote: Commissioner Wolk Commissioner Michielli Unanimous

MOTION TO RETURN TO OPEN SESSION:

Motion:	
Second:	
Vote:	

Commissioner Michielli Commissioner Gallagher Unanimous

MOTION TO APPROVE CLAIMS AS DISCUSSED IN EXECUTIVE SESSION:

Motion:	Commissioner Michielli
Second:	Commissioner Wolk
Roll Call Vote:	9 Ayes – 0 Nays

OLD BUSINESS:

NONE

NEW BUSINESS:

NONE

PUBLIC COMMENT:

NONE

MOTION TO ADJOURN:

Motion: Second: Vote: Commissioner Michielli Commissioner DiAngelo Unanimous

MEETING ADJOURNED: 5:49PM

Karen A. Read, Assisting Secretary for **M. JAMES MALEY, SECRETARY**